Allermuir Product Range



## **Axyl Tables**

Design by Benjamin Hubert I LAYER

Axyl tables follow the same design typology and constructional values as the rest of the Axyl collection, featuring the distinct frame. A table for every occasion. Axyl Café & bistro tables are perfect for smaller gatherings while the dining tables suit larger groups and more formal settings.



Bistro Dining Height



Bistro High Tables



Dining Rectangular Tables



# Design Design by Benjamin Hubert I LAYER

Benjamin Hubert is an award-winning British design entrepreneur, and founder of creative agency, LAYER. LAYER is focused on experience-driven design for both the physical and digital worlds. Led by Benjamin and a growing creative team, LAYER is partnering with forward-thinking brands – including Nike, Pepsi, BMW, Samsung and Braun – to create products that will help define the way we live, work and communicate in the future.

Allermuir

Axyl Tables

#### **Standard Features**

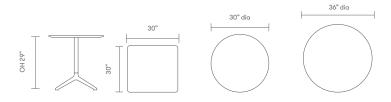
(\* - Selected models only)

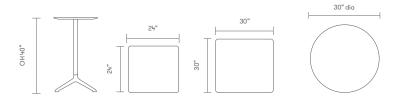
1" Laminate faced MDF core top


Cast aluminum base and aluminum center

Plastic glides with leveling adjustment

## **Dimensions**







## **Environmental Performance**

#### **Material Content**

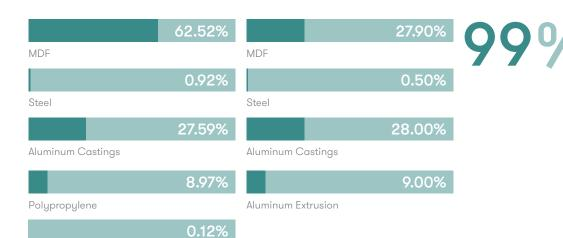
Components are constructed of the following

#### **Recycled Content**

Contains up to 65.40% of Recycled Material

#### Recyclability

The range is 99% recyclable



Nylon 6

Allermuir **Axyl Tables** 

## **Finish Options**

Laminate faced MDF core top with a clear edge profile

Table edge profile can be stained in Solid Black or Solid White

Cast Aluminum frame available in Black, White, Basalt, Sage, Peacock Blue, Coral, Stone or Pebble powder coat\*

#### Frame / Leg Finishes

















powder coat

powder coat

White powder coat

Sage powder coat

powder coat powder coat

Pebble powder coat

Stone powder coat

#### **Edge Stains**







Solid Black

Solid White

#### **Global Laminates**



Dark













Fog

Chocolate

Fossil

Diamond

Mouse

Sarum Gray

Storm

Brite White

Chestnut Woodline



Oiled Walnut



White Ash



Ebony



Smoky Brown Pear



Millennium

Oak

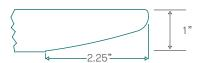


Natural Ash



Planked Coffee Oak

### **Edge References**



#### **Ref Group Number 38**

HPL laminate over a 1" MDF core counter balanced. The edge is cut back with a chamfer. The edge is clear finish as standard or can be stained.

Note: Color images are for reference only. Please verify with actual color sample.