Allermuir Product Range



Famiglia

Designed by PearsonLloyd for Allermuir as a harmonious collection of seating and tables, the all new Famiglia suits both formal and informal settings. Reimagined with improved comfort and refined silhouettes, the family's subtle update

includes 3 new models. Famiglia includes low, mid, high-back and lounge chairs, as well as light work tables. These are complemented by a range of occasional and light work tables for informal or formal needs.

Design by PearsonLloyd





Design PearsonLloyd

Luke Pearson and Tom Lloyd first met while studying Furniture Design and Industrial Design respectively, at London's prestigious Royal College of Art. They set up their multi award winning design studio in 1997. Since then the studio has created stunning solutions for a variety of international clients from the aviation, workplace, urban design and healthcare sectors identifying and responding to shifting patterns of behaviour in contemporary life.

Standard Features

(* - Selected models only)

Moulded foam construction

Fully upholstered

Solid Ash frame*

Tubular steel frame

4 Star Aluminum auto return tubular steel
frame*

Plastic glides*

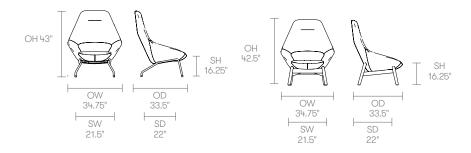
Optional Features

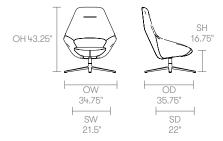
Plastic glides with felt*
Two-tone upholstery

Performance Standards

BS EN 16139:2013 - Level 2 ANSI/BIFMA X5.1-2017

Dimensions





Standard Features

(* - Selected models only)

Moulded foam construction

Fully Upholstered

Aluminum leg connector frame*

Tubular steel frame on 2" hard wheel castors*

Tubular steel frame*

Plastic glides*

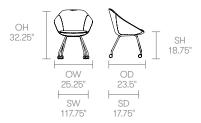
4 Star Aluminum auto return swivel base* 5 Star Aluminum swivel base with height adjustment on 2" casters*
Optional Features

2" Soft wheel castors in Black*
4 star auto return base on glides*
Plastic glides*
Plastic glides with felt*
Two-tone upholstery

Performance Standards

BS EN 16139:2013 - Level 2 ANSI/BIFMA X5.1-2017

Dimensions







Standard Features

(* - Selected models only)
Moulded foam construction with dual
density foam
Fully upholstered
Tubular steel reclinded frame*
Tubular steel frame*
Solid Ash frame*
5 Star Plastic base*

Dynamic free-floating recline and forward tilt with height adjustment*

65mm hard wheel castors* Plastic glides*

Optional Features

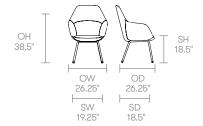
5 Star Aluminum swivel base* 65mm Soft wheel castors* Plastic glides with felt* Two-tone upholstery

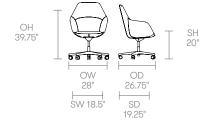
Performance Standards

BS EN 16139:2013 - Level 2 ANSI/BIFMA X5.1-2017

Dimensions









Standard Features

(* - Selected models only)

Moulded foam construction with dual density foam

Fully upholstered

Tubular steel reclinded frame*

4 Star Aluminium auto return swivel base* Plastic glides*

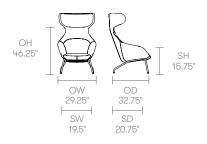
Optional Features

Plastic glides with felt* Two-tone upholstery

Performance Standards

BS EN 16139:2013 - Level 2

Dimensions





Environmental Performance

Material Content

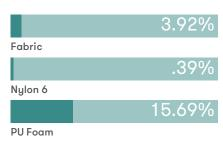
Components are constructed of the following

Recycled Content

Contains up to 35.50% of Recycled Material

Recyclability

The range is 100% recyclable





99%

Allermuir **Famiglia**

Finish Options

Solid Ash legs and frame can be stained or colour washed.

4 Star and 5 star swivel bases are available in Polished Aluminum.

4 Star, 5 star and Tubular steel 4 leg frames are available in New Black, White, Soft Gold, Soft Silver, Dark Bronze and Deep Mulberry.

Metal Finishes







White



Soft Gold



Soft Silver



Dark Bronze



Deep Mulberry

Solid Wood Leg Finish



Solid Ash with Clear Finish

Wood Stains based on Ash



White Oak



American Cherry



American Walnut



Dark Walnut Wenge

Color Washes Based on Ash



White as Snow



Back to Black



Slate Grey





Smoke Gray



Vintage Red



Ruby Red



Fern Green



Peacock Green



Blue Skies



Sapphire Blue



Orange Crush



Mellow Yellow



Nut Brown



Turtle Dove



Sherbet Yellow



Blush Pink

^{*}Polished Aluminum not available for all codes