Allermuir

Tibo

Tibo Indoor

Design – Mark Gabbertas

Tibo is a combined bench and table system in 3 sizes for indoor and outdoor use. The objective was to find a way to provide the easiest and most natural interaction between people and in doing so demonstrate that intelligent design can beneficially influence behavior.

Tibo is engineered around an aluminium frame designed to maximise strength and rigidity but minimise the number of elements at ground level for visual clarity, ease of installation and levelling. The base structure utilizes die cast and extruded aluminium components in a number of powder coated finishes. The tops and bench seats are available in laminated Ply or MDF for indoor use.

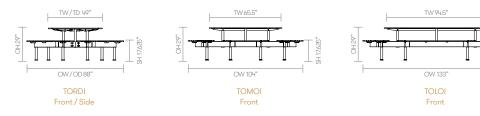


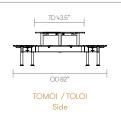
standard & optional features

Standard feature☐ Not available	TORDI Round Indoor Table 6 People	TOMOI Mid Indoor Oblong Table 8 People	TOLOI Large Indoor Oblong Table 12 People
Weight			٥
.7" Table top and seats in laminate faced Ply with clear edge (33)	•	•	•
.7" Table top and seats in laminate faced MDF with contrast edge tape, Ply, Oak, White, or Black	•	•	•
Cast aluminum and extruded aluminum frame in black or ceramic white powder coat	•	•	•
Color matched stainless steel levelling feet with Nylon pad	•	•	•
Color matched floor fixing kit	•	•	•

- * Click here to see available Edge Details
- * Click here to see finishes

dimensions - OH - Overall Height OD - Overall Depth OW - Overall Width AH - Arm Height SH - Seat Height SW - Seat Width SD - Seat Depth





		Edge	GL
TORDI Round Indoor Table 6 People	fable	MDF	12,390
		Ply	13,146
TOMOI • Mid Oblong Indoor Toble • 8 People		MDF	13,576
		Ply	13,976
TOLOI • Large Oblong Indoor Table • 12 People	lolong Indoor	MDF	14,600
		Ply	15,400

GL = Global Laminate Collection





Tibo Outdoor

Design – Mark Gabbertas

Tibo is a combined bench and table system in 3 sizes for indoor and outdoor use. The objective was to find a way to provide the easiest and most natural interaction between people and in doing so demonstrate that intelligent design can beneficially influence behavior.

Tibo is engineered around an aluminium frame designed to maximise strength and rigidity but minimise the number of elements at ground level for visual clarity, ease of installation and levelling. The base structure utilizes die cast and extruded aluminium components in a number of powder coated finishes. The tops and bench seats are available in solid core laminate or sustainably sourced teak, unrivalled as a material for outdoor use.

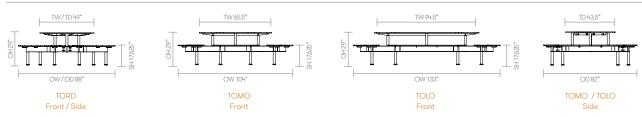


standard & optional features

·			
● Standard feature □ Not available	TORD Round Outdoor Table 6 People	TOMO Mid Outdoor Oblong Table 8 People	TOLO Large Outdoor Oblong Table 12 People
Weight	٥	۵	
.7" Table top and seats in Teak	•	•	•
.7" Table top and seats in charcoal solid core laminate	•	•	•
Cast aluminum and extruded aluminum frame in Black (Textured) or Ceramic White powder coat		•	•
Color matched stainless steel levelling feet with Nylon pad	•	•	•
Color matched floor fixing kit	•	•	•

^{*} Click here to see available Edge Details

dimensions - OH - Overall Height OD - Overall Depth OW - Overall Width AH - Arm Height SH - Seat Height SW - Seat Width SD - Seat Depth



		TK	SCL	
TORD • Round Outdoor Table • 6 People		17,900	21,175	
TOMO • Mid Oblong Outdoor Table • 8 People		19,330	22,455	
TOLO • Large Oblong Outdoor Table • 12 People		20,760	23,735	
TK = Teak	SCL = Solid Core Laminate		All prices listed in US\$	

^{*} Click here to see finishes

Metal Finishes





Black (Textured) Ceramic White

Outdoor Finishes





Teak

Charcoal Solid Core Laminate

Global Laminates



Non-Stock Table Top Information Ordering

In addition to Allermuir's standard graded-in table top finishes, non-stock laminates and solid surfaces are available.

Please contact US Customer Service to confirm availability and to request pricing. Phone (419)887.5806 Toll free (888)887.5806

The full product specification is needed at the time of your call including the manufacturer's name, pattern name, product number and finish.

We may require a sample to be mailed to our corporate headquarters to ensure the material meets our quality standards. Allermuir reserves the right to reject any non-stock top material that, in Allermuir's opinion, is unsuitable for application.

Samples can be sent to: Allermuir Attn: Internal Sales Support 4111 N. Jerome Road Maumee, Ohio 43537



Edge Detail # 33

0.75" ply core, specified laminate or linoleum face and counterbalanced with a flat edge, and clear finish or 1" ply core, specified laminate or linoleum face and counterbalanced with a flat edge, clear finish.