Allermuir

Phoulds

Phoulds - Wood Shell

Design – Allermuir

Elegance, poise and comfort were the words that guided the development of Phoulds. Meticulous joining of two pressed plywood shells create the chair's structure which is lined with a distinctive six panel upholstery style. Phoulds offers the diversity of both high and mid back shells and two distinctive support frames. In addition the outer shell has the option of being fully upholstered.



standard & optional features

Standard featureNot available	PH1 Medium Back Tube Frame Wood Shell	PH3 High Back Tube Leg Wood Shell	PH2 Medium Back 4-Star Swivel Base Wood Shell	PH4 High Back 4-Star Swivel Base Wood shell	PH7 Medium Back 5-Star Base Wood Shell Casters	PH8 High Back 5-Star Base Wood Shell Casters
Weight	19lbs	20lbs	24lbs	25lbs	35lbs	37lbs
Beech shell with a clear finish	•	•	•	•	•	•
6 panel upholstery with CMHR foam	•	•	•	•	•	•
Tubular steel frame finished in Polished Chrome	•	•				
Plastic self leveling glides	•	•				
4-star Polished Aluminum base with plastic glides available with felt			•	•		
Plastic under seat shroud	•	•				
5-star polished base with casters					•	•
Seat height adjustment					•	•
Optional features:						
Tubular steel frame available in Black powder coat	+ \$0	+ \$0	-	-	-	-
Beech shell can be stained or color washed	+ \$70	+ \$90	+ \$70	+ \$90	+ \$70	+ \$90
Walnut veneer shell with a clear finish	+ \$180	+ \$180	+ \$180	+ \$180	+ \$180	+ \$180
Plastic self leveling glides with felt	+ \$25	+ \$25	-	-	-	-
Two-tone upholstery (use the price of the highest band of the fabrics selected)	+ \$100	+ \$100	+ \$100	+ \$100	+ \$100	+ \$100

- * Click here to see Textile Finishes & COM Requirements
- * Click here to see available Seating Wood Finishes
- * Click here to see available Seating Metal Finishes

Ships Fully Assembled

dimensions - OH - Overall Height OD - Overall Depth OW - Overall Width AH - Arm Height SH - Seat Height SW - Seat Width SD - Seat Depth









W 15"	SD 17"
	1 to
	SH 16.75-21.5"
V 27.75"	OD 27.75"

Fabric Grade	C.O.M.	2	C.O.L. 3	4	5	6	7	8	9	10	11	А	В
PH1 • Medium back • \(\text{!} \) leg frame • Wood shell	2,035	2,060	2,089	2,124	2,161	2,198		2,307	2,451	2,596	2,741	2,307	2,596
PH3 • High back • 4 leg frame • Wood shell	2,189 2.5 yds	2,219	2,253 55 sq ft.	2,295	2,339	2,381	2,424	2,510	2,681	2,853	3,024	2,510	2,853
PH2 • Medium back • 4-star swivel base • Wood shell	2,107	2,132	2,162 33 sq ft.	2,197	2,233	2,271	2,308	2,380	2,524	2,669	2,815	2,380	2,669
PH4 • High back • 4-star swivel base • Wood shell	2,261 2.5 yds	2,291	2,325 55 sq ft.	2,367	2,411	2,453	2,498	2,583	2,755	2,925	3,096	2,583	2,925
PH7 • Medium back • 5-star base on casters • Wood shell	2,181	2,205	2,234 44 sq ft.	2,271	2,306	2,343	2,381	2,452	2,597	2,741	2,888	2,452	2,741
PH8 • High back • 5-star base on casters • Wood shell	2,333	2,364	2,399 66 sq ft.	2,440	2,484	2,526	2,570	2,655	2,828	2,998	3,169	2,655	2,998

All prices listed in US\$

A, B = Leather

COM = Customers own Material (yds)

COL = Customers own Leather (sq ft.)









Phoulds - Upholstered Shell

Design – Allermuir

Elegance, poise and comfort were the words that guided the development of Phoulds. Meticulous joining of two pressed plywood shells create the chair's structure which is lined with a distinctive six panel upholstery style. Phoulds offers the diversity of both high and mid back shells and two distinctive support frames. In addition the outer shell has the option of being fully upholstered.



standard & optional features

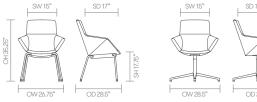
● Standard feature □ Not available	PH1U Medium Back 4 Leg Frame Upholstered Shell	PH3U High Back 4 Leg Frame Upholstered Shell	PH2U Medium Back 4-Star Swivel Base Upholstered Shell	PH4U High Back 4-Star Swivel Base Upholstered Shell	PH7U Medium Back 5-Star Base Upholstered Shell Casters	PH8U High Back 5-Star Base Upholstered Shell Casters
Weight	30lbs	33lbs	31lbs	35.5lbs	37lbs	39lbs
6 Panel upholstery with CMHR foam	•	•	•	•	•	•
Fully upholstered outer shell	•	•	•	•	•	•
Tubular steel frame finished in Polished Chrome	•	•				
Plastic self leveling glides	•	•				
4-star Polished Aluminum base with plastic glides available with felt			•	•		
Plastic under seat shroud	•	•				
5-star polished base with casters					•	•
Seat height adjustment					•	•
Optional features:						
Tubular steel frame available in Black powder coat	+ \$0	+ \$0	-	-	-	-
Plastic self leveling glides with felt	+ \$25	+ \$25	-	-	-	-
Two-tone upholstery (use the price of the highest grade of the fabrics selected)	+ \$100	+ \$100	+ \$100	+ \$100	+ \$100	+ \$100

^{*} Click here to see Textile Finishes & COM Requirements

* Click here to see available Seating Metal Finishes

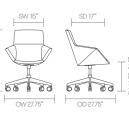
Ships Fully Assembled

dimensions - OH - Overall Height OD - Overall Depth OW - Overall Width AH - Arm Height SH - Seat Height SW - Seat Width SD - Seat Depth









Fabric Grade	C.O.M.	2	C.O.L. 3	4	5	6	7	8	9	10	11	А	В
PH1U • Medium back • I leg frame • Upholstered outer shell	2,076 2.5 yds	2,122	2,174 55 sq ft.	2,241	2,307	2,373	2,439	2,570	2,834	3,096	3,361	2,570	3,096
PH3U • High back • 4 leg frame • Upholstered outer shell	2,124 3 yds	2,172	2,224	2,290	2,357	2,422	2,488	2,620	2,884	3,147	3,412	2,620	3,147
PH2U • Medium back • 4-star swivel base • Upholstered outer shell	2,137 2.5 yds	2,183	2,236 55 sq ft.	2,301	2,367	2,434	2,399	2,631	2,894	3,158	3,421	2,631	3,158
PH4U • High back • 4-star swivel base • Upholstered outer shell	2,186	2,233	2,286 66 sq ft.	2,350	2,417	2,483	2,549	2,681	2,944	3,209	3,472	2,681	3,209
PH7U • Medium back • 5-star base on casters • Upholstered outer shell	2,222 2.5 yds	2,267	2,321 55 sq ft.	2,386	2,452	2,519	2,584	2,716	2,980	3,241	3,506	2,716	3,241
PH8U • High back • 5-star base on casters • Upholstered outer shell	2,271	2,317	2,371 66 sq ft.	2,435	2,502	2,567	2,634	2,766	3,029	3,294	3,557	2,766	3,294

All prices listed in US\$

A, B = Leather

COM = Customers own Material (yds)

COL = Customers own Leather (sq ft.)









Phoulds - Quilted

Design – Allermuir

Phoulds Quilted is an elegant and comfortable addition to the luxurious chair range. Meticulous joining of two pressed plywood shells create the chair's structure which is lined with a distinctive six panel quilted upholstery style, offering a new depth of comfort.

Phoulds Quilted offers the diversity of both high and mid back shells and two distinctive support frames. In addition the outer shell has the option of being fully upholstered.



standard & optional features

● Standard feature □ Not available	PH11U Medium Back 4 Leg Frame Soft Quilted Upholstery	PH13U High Back 4 Leg Frame Soft Quilted Upholstery	PH12U Medium Back 4-Star Swivel Base Soft Quilted Upholstery	PH14U High Back 4-Star Swivel Base Soft Quilted Upholstery	PH17U Medium Back 5-Star Base Soft Quilted Upholstery Casters	PH18U High Back 5-Star Base Soft Quilted Upholstery Casters
Weight	30lbs	33lbs	31lbs	35.5lbs	37lbs	39lbs
Soft quilted upholstery	•	•	•	•	•	•
Fully upholstered outer shell	•	•	•	•	•	•
Tubular steel frame finished in Polished Chrome	•	•	•			
Plastic self leveling glides	•	•				
4-star Polished Aluminum base with plastic glides available with felt				•		
Plastic under seat shroud	•	•				
5-star polished base with casters					•	•
Seat height adjustment					•	•
Optional features:						
Plastic self leveling glides with felt	+ \$25	+ \$25	-	-	-	-
Tubular steel frame available in Black powder coat	+ \$0	+ \$0	-	-	-	-
Two-tone upholstery (use the price of the highest grade of the fabrics selected)	+ \$100	+ \$100	+ \$100	+ \$100	+ \$100	+ \$100

^{*} Click here to see Textile Finishes & COM Requirements

* Click here to see available Seating Metal Finishes

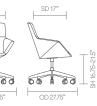
Ships Fully Assembled

dimensions - OH - Overall Height OD - Overall Depth OW - Overall Width AH - Arm Height SH - Seat Height SW - Seat Width SD - Seat Depth









Fabric Grade	C.O.M.	2	C.O.L. 3	4	5	6	7	8	9	10	11	А	В
PH11U • Medium back • 4 leg frame • Soft quilted upholstery	2,284	2,331	2,383	2,450	2,516	2,581	2,647	2,779	3,043	3,440	3,837	2,779	3,440
PH13U • High back • 4 leg frame • Soft quilted upholstery	2,403 2.5 yds	2,450	2,503 55 sq ft.	2,569	2,636	2,701	2,767	3,055	3,162	3,559	3,956	3,055	3,559
PH12U • Medium back • 4-star swivel base • Soft quilted upholstery	2,346	2,392	2,444 33 sq ft.	2,510	2,576	2,643	2,707	2,840	3,103	3,500	3,897	2,840	3,500
PH14U • High back • 4-star swivel base • Soft quilted upholstery	2,465 2.5 yds	2,510	2,564 55 sq ft.	2,629	2,696	2,762	2,828	3,116	3,222	3,619	4,016	3,116	3,619
PH17U • Medium back • 5-star base on casters • Soft quilted upholstery	2,431	2,476	2,529 33 sq ft.	2,595	2,661	2,728	2,792	2,925	3,188	3,585	3,982	2,925	3,585
PH18U • High back • 5-star base on casters • Soft quilted upholstery	2,550	2,595	2,650	2,714	2,781	2,847	2,913	3,201	3,307	3,704	4,101	3,201	3,704

All prices listed in US \$

A, B = Leather

COM = Customers own Material (yds)

COL = Customers own Leather (sq ft.)









Standard Metal Finishes





Polished Chrome/ Black Aluminum

Wood Veneer



Walnut

Wenge

Wood Stains Based on Beech



Dark Walnut





Cherry





Color Washes Based on Beech



White as



Walnut









Snow Wash











Fern Green

Wash





Blue Skies

Blush Pink

Sapphire Blue

Mellow Yellow Wash

Nut Brown Wash

Turtle Dove Wash

Sherbet Yellow Wash

Wash