Allermuir

Crate Divide KD

Design – Allermuir

A cube based modular storage system with a prime function to act as a room divider. Create spaces using the modular design of Crate.

Pre-built components can be connected together in-line or at right angles to create different zones within existing spaces.



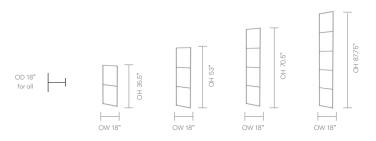
standard & optional features

Standard feature Not available	CRT2HE 2 High End	CRT3HE 3 High End	CRT4HE 4 High End	CRT5HE 5 High End	CRT2HM 2 High Mid	CRT3HM 3 High Mid	CRT4HM 4 High Mid	CRT5HM 5 High Mid
Weight (lbs approx)	5.3	8.1	11	13.9	5.3	8.1	11	13.9
Tubular Steel frame finished in Black powder coat	•	•	•	•	•	•	•	•
Plastic glides with levelling adjustment	•	•	•	•	•	•	•	•
Optional features:								
Tubular Steel frame available in White, Sage, and Bronze powder coat*	+ \$0	+ \$0	+ \$0	+ \$0	+ \$0	+ \$0	+ \$0	+ \$0

^{*} Click here to see Crate Divide Metal Finishes

Ships KD = Knock Down (Needs assembly)

dimensions - OH - Overall Height OD - Overall Depth OW - Overall Width AH - Arm Height SH - Seat Height SW - Seat Width SD - Seat Depth



Code	Floor Standing Inline Steel End Ladders	Price	
CRT2HE • 2 High End Ladder • 18" x 35.5" x 5/8"	End ladder with tapped holes on one face	297	
CRT3HE • 3 High End Ladder • 18" x 53" x 5/8"	End ladder with tapped holes on one face	347	
CRT4HE • 4 High End Ladder • 18" x 70.5" x 5/8"	End ladder with tapped holes on one face	400	
CRT5HE • 5 High End Ladder • 18" x 87.75" x 5/8"	End ladder with tapped holes on one face	468	
Code	Floor Standing Inline Steel Mid Ladders	Price	
CRT2HM • 2 High Mid Ladder • 18" x 35.5" x 5/8"	Mid ladder with tapped holes on both front and back faces	301	
CRT3HM • 3 High End Ladder • 18" × 53" × 5/8"	Mid ladder with tapped holes on both front and back faces	351	
CRT4HM • 4 High End Ladder • 18" x 70.5" x 5/8"	Mid ladder with tapped holes on both front and back faces	405	
CRT5HM • 5 High End Ladder • 18" x 87.75" x 5/8"	Mid ladder with tapped holes on both front and back faces	477	

Floor fixings & wall fixings are supplied as standard on all Crate Divide units and must be used to secure the unit.

All prices listed in US\$

to specify your storage...


- 1. Check the Standard Features & Finishes and select the Model you require
- 2. Select any Optional Extras or Alternative Finishes you require and add on any extra costs as shown per product
- 3. You now have the total cost and specification for Your Storage

^{*} Click here to see Crate Divide TFL Finishes

Design – Allermuir

A cube based modular storage system with a prime function to act as a room divider. Create spaces using the modular design of Crate.

Pre-built components can be connected together in-line or at right angles to create different zones within existing spaces.



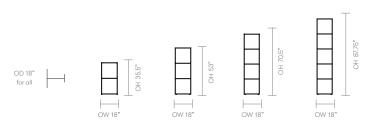
standard & optional features

Standard feature Not available					CRT2H180-KD 2 High T-Corner	CRT3H180-KD 3 High T-Corner	CRT4H180-KD 4 High T-Corner	CRT5H180-KD 5 High T-Corner
Weight (lbs approx)	17.8	24.9	31.9	38.9	17.8	24.9	31.9	38.9
Tubular Steel frame finished in Black powder coat	•	•	•	•	•	•	•	•
Plastic glides with levelling adjustment	•	•	•	•	•	•	•	•
Optional features:								
Tubular Steel frame available in White, Sage, and Bronze powder coat*	+ \$0	+ \$0	+ \$0	+ \$0	+ \$0	+ \$0	+ \$0	+ \$0

^{*} Click here to see Crate Divide Metal Finishes

Ships KD = Knock Down (Needs assembly)

dimensions - OH - Overall Height OD - Overall Depth OW - Overall Width AH - Arm Height SH - Seat Height SW - Seat Width SD - Seat Depth



Code	Floor Standing L-Corner Frames	Price	
CRT2H90-KD • 2 High L-Corner Frame • 18" x 35.5" x 18"	Welded corner frame with tapped holes on two sides	935	É
CRT3H90-KD • 3 High L-Corner Frame • 18" x 53" x 18"	Welded corner frame with tapped holes on two sides	1,080	(
CRT4H90-KD • 4 High L-Corner Frame • 18" x 70.5" x 18"	Welded corner frame with tapped holes on two sides	1,241	
CRT5H90-KD • 5 High L-Corner Frame • 18" x 87.75" x 18"	Welded corner frame with tapped holes on two sides	1,443	< < < < < < < < < < < < < < < < < < <
Code	Floor Standing T-Corner Frames	Price	
CRT2H180-KD • 2 High T-Corner Frame • 18" x 35.5" x 18"	Welded corner frame with tapped holes on three sides	949	(
CRT3H180-KD • 3 High T-Corner Frame • 18" x 53" x 18"	Welded corner frame with tapped holes on three sides	1,114	
CRT4H180-KD • 4 High T-Corner Frame • 18" x 70.5" x 18"	Welded corner frame with tapped holes on three sides	1,281	
CRT5H180-KD • 5 High T-Corner Frame • 18" x 87.75" x 18"	Welded corner frame with tapped holes on three sides	1,489	
Floor fixings & wall fixings are su	unplied as standard on all	All priese listed in LIS S	

Floor fixings & wall fixings are supplied as standard on all Crate Divide units and must be used to secure the unit.

All prices listed in US\$

to specify your storage...

- 1. Check the Standard Features & Finishes and select the Model you require
- 2. Select any Optional Extras or Alternative Finishes you require and add on any extra costs as shown per product
- 3. You now have the total cost and specification for Your Storage

^{*} Click here to see Crate Divide TFL Finishes

Tables and Storage

Crate Divide - KD

Design – Allermuir

A cube based modular storage system with a prime function to act as a room divider. Create spaces using the modular design of Crate.

Pre-built components can be connected together in-line or at right angles to create different zones within existing spaces.



standard & optional features

Standard feature Not available	CRT6CB-KD 6 Conn Bar Pack	CRT8CB-KD 8 Conn Bar Pack	CRT10CB-KD 10 Conn Bar Pack	CRT12CB-KD 12 Conn Bar Pack
Weight (lbs approx)	5.9	7.9	10.1	11.9
Tubular Steel frame finished in Black powder coat	•	•	•	•
Floor and wall fixing brackets	•	•	•	•
Fix packs	•	•	•	•
Tubular Steel frame available in White, Sage, and Bronze powder coat*	+ \$0	+ \$0	+ \$0	+ \$0

	CRT2DCB-KD 2 Double Conn Bar Pack	CRT4DCB-KD 4 Double Conn Bar Pack	CRT6DCB-KD 6 Double Conn Bar Pack
Weight (lbs approx)	3.1	6.2	9.3
Tubular Steel frame finished in Black powder coat	•	•	•
Floor and wall fixing brackets	•	•	•
Fix packs	•	•	•
Tubular Steel frame available in White, Sage, and Bronze powder coat*	+ \$0	+ \$0	+ \$0

^{*} Click here to see Crate Divide Metal Finishes

Note: Optional powder coated finishes have an extended leadtime of 2 weeks

Ships KD = Knock Down (Needs assembly)

Code	Connector Bar Packs	Price	
CRT6CB-KD • 6x Connector Bars • 12x Connector Castings • 12x M5x10 CSK bolts • 12x M4x10 CAP bolts • 1 Wall Bracket, 4 Spacers • 2 Floor Hooks	Connector bars to link 2 high ladders and frames Skin pack of 6 horizontal rails, 12 castings, M4 & M5 bolts Single-fixing kit	294	
CRT8CB-KD • 8x Connector Bars • 16x Connector Castings • 16x M5x10 CSK bolts • 16x M4x10 CAP bolts • 1 Wall Bracket, 4 Spacers • 2 Floor Hooks	Connector bars to link 3 high ladders and frames Two skin packs of 4 horizontal rails, 8 castings, M4 & M5 bolts Single-fixing kit	392	
CRT10CB-KD • 10x Connector Bars • 20x Connector Castings • 20x M5x 10 CSK bolts • 20x M4x10 CAP bolts • 1 Wall Bracket, 4 Spacers • 2 Floor Hooks	Connector bars to link 4 high ladders and frames Skin pack of 4 horizontal rails, 8 castings, M4 & M5 bolts Skin pack of 6 horizontal rails, 12 castings, M4 & M5 bolts Single-fixing kit	490	
CRT12CB-KD 12x Connector Bars 24x Connector Castings 24x M5x10 CSK bolts 24x M4x10 CAP bolts 1 Wall Bracket, 4 Spacers 2 Floor Hooks	Connector bars to link 5 high ladders and frames Two skin packs of 6 horizontal rails, 12 castings, M4 & M5 bolts Single-fixing kit	588	
Code	Double Connector Bar Packs	Price	
CRT2DCB-KD • 2x Double Connector Bars • 4x Connector Castings • 4x M5x10 CSK bolts • 4x M4x10 CAP bolts	Skin pack of 2 Double connector bars, 4 castings, M4 & M5 bolts	124	
CRT4DCB-KD • 4x Double Connector Bars • 8x Connector Castings • 8x M5x10 CSK bolts • 8x M4x10 CAP bolts	Skin pack of 4 Double connector bars Two skin packs of 8 castings, M4 & M5 bolts	248	
CRT6DCB-KD • 6x Double Connector Bars • 12x Connector Castings • 12x M5x10 CSK bolts • 12x M4x10 CAP bolts	Skin pack of 6 Double connector bars Skin pack of 4 Double connector bars Skin pack of 8 castings, M4 & M5 bolts Skin pack of 12 castings, M4 & M5 bolts	372	

Floor fixings & wall fixings are supplied as standard on all Crate Divide units and must be used to secure the unit.

All prices listed in US\$

to specify your storage...

- 1. Check the Standard Features & Finishes and select the Model you require
- 2. Select any Optional Extras or Alternative Finishes you require and add on any extra costs as shown per product
- 3. You now have the total cost and specification for Your Storage

When ordering please ensure that you send us all this information so we can correctly fulfill your requirements.

V1 | 202

^{*} Click here to see Crate Divide TFL Finishes

Design – Allermuir

A cube based modular storage system with a prime function to act as a room divider. Create spaces using the modular design of Crate.

Pre-built components can be connected together in-line or at right angles to create different zones within existing spaces.



standard & optional features

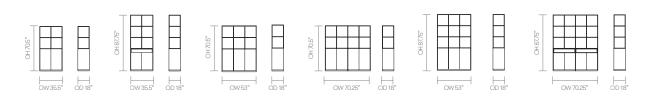
Standard featureNot available

	CRT2H2BCS KDF	CRT2H2BS KDF	CRT3H2BCS KDF	CRT3H2BS KDF	CRT2H3BS KDF	CRT2H4BS KDF	CRT2H4BCS KDF	CRT3H3BS KDF	CRT3H4BS KDF	CRT3H4BCS KDF	CRTLK
	2 High 2 Bay on Cubby Storage	2 High 2 Bay on Storage	3 High 2 Bay on Cubby Storage	3 High 2 Bay on Storage	2 High 3 Bay on Storage				3 High 4 Bay on Cubby Storage	3 High 4 Bay on Cubby Storage	2 Linking Brackets
Weight (lbs approx)	141.3	125.0	137.6	137.6	194.0	244.3	274.0	210.1	205.7	295.4	0.44
TFL Storage avail. in Urban Maple, Black, White, or Strata Oak	•	•	•	•	•	•	•	•	•	•	٥
Tubular Steel frame finished in Black powder coat	•	•	•	•	•	•	•	•	•	•	٥
TFL Cubby available in compliment. Urban Maple, Black, White, or Strata Oak	•	٥	•	٥	٥	٥	•	٥	٥	•	٥
Plastic glides with levelling adjustment	٥	٥		٥	٥	٥	٥	٥	٥	٥	•
Optional features:											
Tubular Steel frame avail. in White, Sage, and Bronze powder coat*	+ \$0	+ \$0	+ \$0	+ \$0	+ \$0	+ \$0	+ \$0	+ \$0	+ \$0	+ \$0	+ \$0

* Click here to see Crate Divide Metal Finishes * Click here to see Crate Divide TFL Finishes

Ships KD = Knock Down (Needs assembly)

dimensions - OH - Overall Height OD - Overall Depth OW - Overall Width AH - Arm Height SH - Seat Height SW - Seat Width SD - Seat Depth



Code	Storage Mounted Frames	Price	
CRT2H2BCSKDF • 35.5" x 70.5" x 18"	2 High 2 Bay KD Crate Frame on Cubby Storage	2,898	
CRT2H2BSKDF • 35.5" x 70.5" x 18"	2 High 2 Bay KD Crate Frame on Storage	2,419	
CRT3H2BCSKDF • 35.5" x 87.75" x 18"	3 High 2 Bay KD Crate Frame on Cubby Storage	3,027	
CRT3H2BSKDF • 35.5" x 87.75" x 18"	3 High 2 Bay KD Crate Frame on Storage	2,548	
CRT2H3BSKDF • 53" x 70.5" x 18"	2 High 3 Bay KD Crate Frame on Storage	3,771	
CRT2H4BSKDF • 70.25" x 70.5" x 18"	2 High 4 Bay KD Crate Frame on Storage	4,415	
CRT2H4BCSKDF • 70.25" x 70.5" x 18"	2 High 4 Bay KD Crate Frame on Cubby Storage	5,369	
CRT3H3BSKDF • 53" x 87.75" x 18"	3 High 3 Bay KD Crate Frame on Storage	5,298	
CRT3H4BSKDF • 70.25" x 87.75" x 18"	3 High 4 Bay KD Crate Frame on Storage	5,946	
CRT3H4BCSKDF • 70.25" x 87.75" x 18"	3 High 4 Bay KD Crate Frame on Cubby Storage	6,900	
Code	Storage Accessories	Price	
CRTLK • 2 Linking brackets for aligning side- by-side storage mounted Crate units • 0.75" x 3" x 0.7"		82	e ^{rel}
Floor fixings & wall fixings are su	ipplied as standard on all	All prices listed in US \$	

Floor fixings & wall fixings are supplied as standard on all Crate Divide units and must be used to secure the unit.

to specify your storage...

- 1. Check the Standard Features & Finishes and select the Model you require
- 2. Select any Optional Extras or Alternative Finishes you require and add on any extra costs as shown per product
- 3. You now have the total cost and specification for Your Storage

Design – Allermuir

A cube based modular storage system with a prime function to act as a room divider. Create spaces using the modular design of Crate.

Pre-built components can be connected together in-line or at right angles to create different zones within existing spaces.



standard & optional features

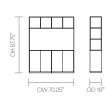
Standard feature Not available	CRT3H4BMMWS	CRT3H4BPMWS
	3 High 4 Bay TFL Media Wall on Storage	3 High 4 Bay Ply Media Wall on Storage
Weight (lbs approx)	-	-
Tubular Steel frame finished in Black powder coat	•	•
TFL Storage available in Urban Maple, Black, White, or Strata Oak	•	•
TFL Media Wall Box available in Urban Maple, Black, White, or Strata Oak	•	٥
Ply Media Wall Box available in Black, White, or Strata Oak	٥	•
Plastic glides with levelling adjustment	•	•
Pinnable fabric back panel available in Camira Blazer or Synergy	•	•
Optional features:		
Tubular Steel frame available in White, Sage, and Bronze powder coat*	+ \$0	+ \$0

^{*} Click here to see Crate Divide Metal Finishes

* Click here to see Crate Divide TFL Finishes

Ships KD = Knock Down (Needs assembly)

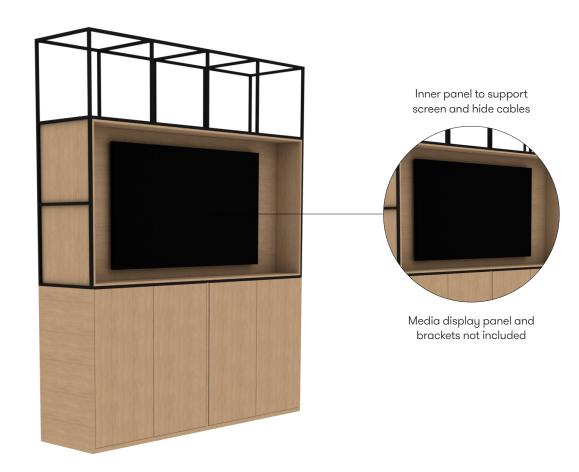
dimensions - OH - Overall Height OD - Overall Depth OW - Overall Width AH - Arm Height SH - Seat Height SW - Seat Width SD - Seat Depth



Code	Storage Mounted Frames	Price	
CRT3H4BMMWS • 70.25" x 87.75" x 18"	3 High 4 Bay TFL Media Wall on Storage	6,642	
CRT3H4BPMWS • 70.25" x 87.75" x 18"	3 High 4 Bay Ply Media Wall on Storage	8,598	

Floor fixings & wall fixings are supplied as standard on all Crate Divide units and must be used to secure the unit.

All prices listed in US\$



to specify your storage...

- 1. Check the Standard Features & Finishes and select the Model you require
- 2. Select any Optional Extras or Alternative Finishes you require and add on any extra costs as shown per product
- 3. You now have the total cost and specification for Your Storage

Design – Allermuir

A cube based modular storage system with a prime function to act as a room divider. Create spaces using the modular design of Crate.

Pre-built components can be connected together in-line or at right angles to create different zones within existing spaces.



standard & optional features

Standard feature Not available	CRT2H2BMSKDF 2 High 2 Bay on Mobile Storage	CRT2H3BMSKDF 2 High 3 Bay on Mobile Storage	CRT2H4BMSKDF 2 High 4 Bay on Mobile Storage
Weight (lbs approx)	83.4	136.5	173.1
Tubular Steel frame finished in Black powder coat	•	•	•
TFL Storage available in Urban Maple, Black, White, or Strata Oak	•	•	•
Metal casters with wheel brake	•	•	•
Optional features:			
Tubular Steel frame available in White, Sage, and Bronze powder coat*	+ \$0	+ \$0	+ \$0

- * Click here to see Crate Divide Metal Finishes
- * Click here to see Crate Divide TFL Finishes

Ships KD = Knock Down (Needs assembly)

dimensions - OH - Overall Height OD - Overall Depth OW - Overall Width AH - Arm Height SH - Seat Height SW - Seat Width SD - Seat Depth









Code	Crate Mobile	Price	
CRT2H2BMSKDF • 35.5" x 57" x 18"	2 High 2 Bay KD Crate Frame on Mobile Storage	2,918	
CRT2H3BMSKDF • 3 High End Ladder • 53" x 57" x 18"	2 High 3 Bay KD Crate Frame on Mobile Storage	4,399	
CRT2H4BMSKDF • 4 High End Lodder • 70.25" x 57" x 18"	2 High 4 Bay KD Crate Frame on Mobile Storage	5,012	

Floor fixings & wall fixings are supplied as standard on all Crate Divide units and must be used to secure the unit.

All prices listed in US\$



to specify your storage...

- 1. Check the Standard Features & Finishes and select the Model you require
- 2. Select any Optional Extras or Alternative Finishes you require and add on any extra costs as shown per product
- 3. You now have the total cost and specification for Your Storage

Design – Allermuir

A cube based modular storage system with a prime function to act as a room divider. Create spaces using the modular design of Crate.

Pre-built components can be connected together in-line or at right angles to create different zones within existing spaces.



standard & optional features

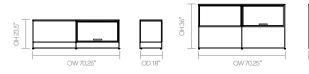
Standard feature Not available	CRTLCDMSFD	CRTLCDPSFD	CRTLCDMCBFD	CRTLCDPCBFD	CRTLCDM2FD	CRTLCDP2FD
a Not available	Low Credenza with TFL Shelf/flipper door unit	Low Credenza with Ply Shelf/flipper door unit	Low Credenza with TFL Closed Box/ flipper door unit	Low Credenza with Ply Closed Box/ flipper door unit	Low Credenza with 2 TFL flipper door units	Low Credenza with 2 Ply flipper door units
Weight (lbs approx)	-	-	-	-	-	-
Tubular Steel frame finished in Black powder coat	•	•	•	•	•	•
TFL Storage available in Urban Maple, Black, White, or Strata Oak	•	٠	•	٥	•	٥
Ply Storage available in clear lacquer finish	٥	•		•	٥	•
1/2" Solid surface top available in Cloud	•	•	•	•	•	•
Optional features:						
Tubular Steel frame available in White, Sage, and Bronze powder coat*	+ \$0	+ \$0	+ \$0	+ \$0	+ \$0	+ \$0
	CRTHCDMSFD High Credenza with TFL Shelf/flipper door unit		CRTHCDMCBFD High Credenza with TFL Closed Box/ flipper door unit			CRTHCDP2FD High Credenza with 2 Ply flipper door units
Weight (lbs approx)	-	-	-	-	-	-
Tubular Steel frame finished in Black powder coat	•	•	•	•	•	•
TFL Storage available in Urban Maple, Black, White, or Strata Oak	•		•	٥	•	٥
Ply Storage available in clear lacquer finish	٥	•		•	٥	•
1/2" Solid surface top available in Cloud	•	•	•	•	•	•
Optional features:						
Tubular Steel frame available in White, Sage, and Bronze powder coat*	+ \$0	+ \$0	+ \$0	+ \$0	+ \$0	+ \$0

* Click here to see Crate Divide Metal Finishes

* Click here to see Crate Divide TFL Finishes

Ships KD = Knock Down (Needs assembly)

dimensions - OH - Overall Height OD - Overall Depth OW - Overall Width AH - Arm Height SH - Seat Height SW - Seat Width SD - Seat Depth



Code	Crate Credenza	Price	
CRTLCDMSFD • 70.25" x 23.5" x 18"	Low Credenza with TFL Shelf and Flipper Door storage unit	5,304	
CRTLCDPSFD • 70.25" x 23.5" x 18"	Low Credenza with Ply Shelf and Flipper Door storage unit	6,912	
CRTLCDMCBFD • 70.25" x 23.5" x 18"	Low Credenza with TFL Closed Box and Flipper Door storage unit	5,594	
CRTLCDPCBFD • 70.25" x 23.5" x 18"	Low Credenza with Ply Closed Box and Flipper Door storage unit	7,897	
CRTLCDM2FD • 70.25" x 23.5" x 18"	Low Credenza with 2 TFL Flipper Door storage units	6,157	
CRTLCDP2FD • 70.25" x 23.5" x 18"	Low Credenza with 2 Ply Flipper Door storage units	8,764	
CRTHCDMSFD • 70.25" x 36" x 18"	High Credenza with TFL Shelf and Flipper Door storage unit	5,651	
CRTHCDPSFD • 70.25" x 36" x 18"	High Credenza with Ply Shelf and Flipper Door storage unit	7,564	
CRTHCDMCBFD • 70.25" x 36" x 18"	High Credenza with TFL Closed Box and Flipper Door storage unit	5,941	
CRTHCDPCBFD • 70.25" x 36" x 18"	High Credenza with Ply Closed Box and Flipper Door storage unit	8,245	
CRTHCDM2FD • 70.25" x 36" x 18"	High Credenza with 2 TFL Flipper Door storage units	6,505	
CRTHCDP2FD • 70.25" x 36" x 18"	High Credenza with 2 Ply Flipper Door storage units	9,111	

Floor fixings & wall fixings are supplied as standard on all Crate Divide units and must be used to secure the unit.

All prices listed in US\$

to specify your storage...

- 1. Check the Standard Features & Finishes and select the Model you require
- 2. Select any Optional Extras or Alternative Finishes you require and add on any extra costs as shown per product
- 3. You now have the total cost and specification for Your Storage

Design – Allermuir

A cube based modular storage system with a prime function to act as a room divider. Create spaces using the modular design of Crate.

Pre-built components can be connected together in-line or at right angles to create different zones within existing spaces.



standard & optional features

Standard feature Not available	CRTPS Ply Shelf	CRTMS TFL Shelf	CRTPOB Ply Open Box	CRTMOB TFL Open Box	CRTPCB Ply Closed Box	CRTMCB TFL Closed Box	CRTPBPB Ply Box with	CRTPLB Ply Locker	CRTMLB TFL Locker	CRTSPT Steel Planter	CRTPPT Plastic	CRTMP Magnetic Panel	CRTPFP Pinnable
	J. T.		3 4 7 4		3		Poly Carb Back	9		Tray	Planter Tray	3	Fabric Panel
Weight (lbs approx)	3.1	3.3	21.6	22	24.7	24.9	22	35.3	37.5	13.7	1.8	20.5	22
0.5" Plywood shelf with clear finish	•								۵	۵			
0.5" TFL Shelf available in Urban Maple, Black, White or Strata Oak		•	٥				٥	٥	٥		٥	٥	٥
0.5" Plywood open box with clear finish	۵		•					٥		۵			
0.5" TFL open box available in Urban Maple, Black, White or Strata Oak	٥	٥	٥	•	٥		٥		٥	٥	٥	٥	٥
0.5" Plywood closed box with clear finish					•			٥	۵				
0.5" TFL closed box available in Urban Maple, Black, White or Strata Oak	٥	٥	٠	٥	٥	•	0	٠	٥	٥	٥	0	٥
0.5" Plywood box and poly carbonate back with a clear finish	٥	٥			٥		•	٥	٥	٥		٥	
0.5" Ply locker with a clear finish and includes two keys	٥	٥	٥		٥		٥	•	٥	٥	۵	٥	٥
0.5" TFL locker avail. in Urban Maple, Black, White or Strata Oak and includes two keys		٥	٥				٥	٥	•			٥	٥
Steel planter finished in Black powder coat	۵				۵				٥	•	٥		
Textured black ABS Planter Tray hangs into unit below	٥	٥	٥				٥	٥		٥	•	٥	
Two bay wide magnetic dry wipe board	٥					٥		٥	۵	۵	٥	•	
Two bay wide pinnable fabric panel available in Camira Blazer or Synergy	0	٥	٥	٥	0	0	٥	٥	0	0	٥	٥	•
Optional features:													
Steel available in White, Sage, and Bronze powder coat*	-	-	-	-	-	-	-	-	-	+ \$0	-	-	-

^{*} Click here to see Crate Divide Metal Finishes

* Click here to see Crate Divide TFL Finishes

Floor Standing Inline Steel Frame	Price	
CRTPS • Ply shelf • 16.6" x 16.6" x 0.5"	182	
CRTMS • TFL shelf • 16.6" x 16.6" x 0.5"	89	•
CRTPOB • Ply open box • Internal – 15.7" x 15.7" x 16.6"	919	
CRTMOBTFL open boxInternal - 15.7" x 15.7" x 16.6"	374	
 CRTPCB Ply closed box Internal - 15.7" x 15.7" x 16.1" 	1,051	
• TFL closed box • Internal - 15.7" x 15.7" x 16.1"	413	
CRTPBPB • Ply box with plastic back • Internal – 15.7" x 15.7" x 16"	947	
CRTPLBPly LockerInternal - 15.25" x 15.25" x 16.5"	1,340	
CRTMLBTFL LockerInternal - 15.25" x 15.25" x 16.5"	620	
CRTSPT • Steel planter tray • Internal – 16.5" x 16.5" x 5.2"	412	
CRTPPT • Plastic planter tray • Internal – 15.25" x 15.25" x 5"	209	
CRTMP • Magnetic dry wipe back panel • 35.5" x 35.5"	342	
CRTPFP • Pinnable fabric back panel • 35.5" x 35.5" • Camira Blazer or Synergy	850	

to specify your storage...

Ships KD = Knock Down (Needs assembly)

All prices listed in US\$

- 1. Check the Standard Features & Finishes and select the Model you require
- 2. Select any Optional Extras or Alternative Finishes you require and add on any extra costs as shown per product
- 3. You now have the total cost and specification for Your Storage

Design - Allermuir

A cube based modular storage system with a prime function to act as a room divider. Create spaces using the modular design of Crate.

Pre-built components can be connected together in-line or at right angles to create different zones within existing spaces.



standard & optional features

Standard feature Not available	CRT2BPS 2 Bay Ply Shelf	CRT2BMS 2 Bay TFL Shelf	CRT2BPOB 2 Bay Ply Open Box	CRT2BMOB 2 Bay TFL Open Box	CRT2BPCB 2 Bay Ply Closed Box	CRT2BMCB 2 Bay TFL Closed Box	CRT2BPFDB 2 Bay Ply Flipper Door Box	CRT2BMFDB 2 Bay TFL Flipper Door Box
Weight (lbs approx)	-	-	-	-	-	-	-	-
0.5" Plywood shelf with clear finish	•							
0.5" TFL Shelf available in Urban Maple, Black, White or Strata Oak	٥	•			0			
0.5" Plywood open box with clear finish		٥	•					
0.5" TFL open box available in Urabn Maple, Black, White or Strata Oak	٥	٥	٥	•			٥	
0.5" Plywood closed box with clear finish	٥				•			
0.5" TFL closed box available in Urban Maple, Black, White or Strata Oak	٥		٥			•	0	
0.5" Plywood box with a flipper door and a clear finish	٥						•	
0.5" TFL box with flipper door available in Urban Maple, Black, White, or Strata Oak	0	٥		٥	٥	٠	٥	•

dimensions - OH - Overall Height OD - Overall Depth OW - Overall Width AH - Arm Height SH - Seat Height SW - Seat Width SD - Seat Depth

to specifu	uour storaae

- 1. Check the Standard Features & Finishes and select the Model you require
- 2. Select any Optional Extras or Alternative Finishes you require and add on any extra costs as shown per product
- 3. You now have the total cost and specification for Your Storage

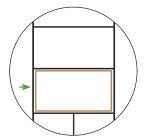
When ordering please ensure that you send us all this information so we can correctly fulfill your requirements.

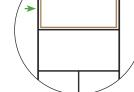
Floor Standing Inline Steel Frame	Price	
CRT2BPS • 2 Bay Ply shelf • 34" x 16.5" x 0.5"	288 See Note 1	
CRT2BMS • 2 Bay TFL shelf • 34" x 16.5" x 0.5"	125 See Note 1	
CRT2BPOB • 2 Bay Ply open box • Internal - 33" x 15.5" x 16.5"	1,396 See Notes 1 & 2	
CRT2BMOB • 2 Bay TFL open box • Internal - 33" x 15.5" x 16.5"	487 See Notes 1 & 2	
CRT2BPCB • 2 Bay Ply closed box • Internal – 33" x 15.5" x 16.5"	1,631 See Notes 1 & 2	
CRT2BMCB • 2 Bay TFL closed box • Internal – 33" x 15.5" x 16.5"	560 See Notes 1 & 2	
CRT2BPFDB • 2 Bay Ply box with flipper door • Internal – 33" x 15.5" x 15.5"	2,560 See Notes 1 & 2	
CRT2BMFDB • 2 Bay TFL box with flipper door • Internal – 33" x 15.5" x 15.5"	1,163 See Notes 1 & 2	H

All prices listed in US\$

Note 1: Can only be used with two 'double connector bars' from CRT2DCB-KD, CRT4DCB-KD, CRT6DCB-KD

Note 2: Please specify, Single Bays to Double Bay or Double Bay to Double Bay when ordering,





Single Bay to Double Bay

Double Bay to Double Bay

- * Click here to see Crate Divide Metal Finishes
- * Click here to see Crate Divide TFL Finishes

Design – Allermuir

A cube based modular storage system with a prime function to act as a room divider. Create spaces using the modular design of Crate.

Pre-built components can be connected together in-line or at right angles to create different zones within existing spaces.



standard & optional features

Standard feature Not available	CRYCDY Crate Coaddy
Weight (lbs approx)	-
Tubular Steel frame finished in Black powder coat	•
Cork lining on top tray and shelf	•
Oak-fronted shelf on steel runners	•
Plastic casters	•
Optional features:	
Tubular Steel frame available in White, Sage, and Bronze powder coat*	+ \$0

- * Click here to see Crate Divide Metal Finishes
- * Click here to see Cork finish
- * Click here to see Oak finish

Ships KD = Knock Down (Needs assembly)

dimensions - OH - Overall Height OD - Overall Depth OW - Overall Width AH - Arm Height SH - Seat Height SW - Seat Width SD - Seat Depth



Ħ
 H

Code	Crate Mobile Caddy	Price
CRTCDY • 21.5" x 14.5" x 22"	Mobile Caddy Storage Unit	2,262



All prices listed in US\$

to specify your storage...


- 1. Check the Standard Features & Finishes and select the Model you require
- 2. Select any Optional Extras or Alternative Finishes you require and add on any extra costs as shown per product
- 3. You now have the total cost and specification for Your Storage

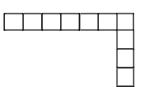
Design – Allermuir

A cube based modular storage system with a prime function to act as a room divider. Create spaces using the modular design of Crate.

Pre-built components can be connected together in-line or at right angles to create different zones within existing spaces.

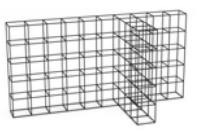


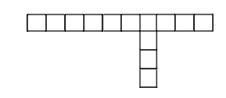




Typical 1

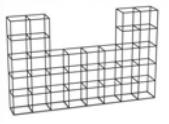
OI .			
Product Code	Unit	Quantity	Subtotal
CRT5H90-KD	1,443	1	1,443
CRT5HE	468	2	936
CRT5HM	477	7	3,339
CRT12CB-KD	585	9	5,265
		Total	10,983





Typical 2

Product Code	Unit	Quantity	Subtotal
CRT5H180-KD	1,489	1	1,489
CRT5HE	468	3	1,404
CRT5HM	477	9	4,293
CRT12CB-KD	585	12	7,020
		Total	14,206





Typical 3

Product Code	Unit	Quantity	Subtotal
CRT5HE	468	2	936
CRT5HM	477	4	1,908
СКТЗНМ	351	3	1,053
CRT12CB-KD	585	4	2,340
CRT8CB-KD	429	4	1,716
		Total	7,953

Design – Allermuir

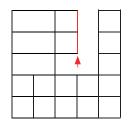
A cube based modular storage system with a prime function to act as a room divider. Create spaces using the modular design of Crate.

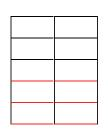
Pre-built components can be connected together in-line or at right angles to create different zones within existing spaces.

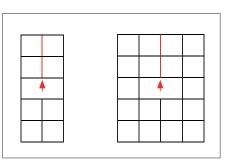


Double Bay Build Rules

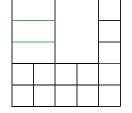


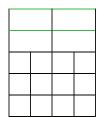







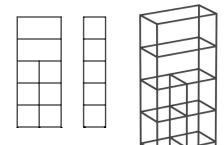








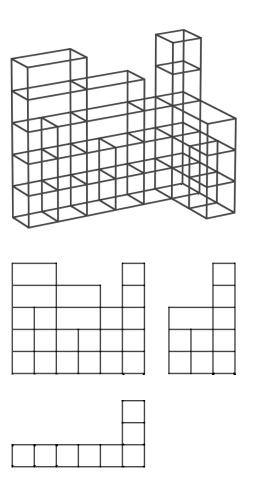




Double Bay Typical 1

Product Code	Unit	Quantity	Subtotal
CRT5HE	468	2	936
СКТЗНМ	351	1	351
CRT8CB-KD	429	2	858
CRT4DCB-KD	259	1	259
		Total	2,404

Double Bay Typical 2



Product Code	Unit	Quantity	Subtotal
CRT5HE	468	1	468
СПТЗНЕ	347	1	347
СКТЗНМ	351	1	351
СКТ5НМ	477	1	477
CRT2HM	301	2	602
CRT4HM	405	1	405
CRT12CB-KID	585	4	2,340
CRT4DCB-KD	259	2	518
CRT2DCB-KD	149	1	149
CRT5H90-KD	1,443	1	1,443
		Total	7,100

Crate Divide

Metal Finishes



TFL Surfaces



Accessories



Clear Plywood