Allermuir

Crate Divide

allermuir.com

Crate Divide

Design – Allermuir

A cube based modular storage system with a prime function to act as a room divider. Create spaces using the modular design of Crate.

Pre-built components can be connected together in-line or at right angles to create different zones within existing spaces.



Ships KD = Knock Down (Needs assembly)

standard & optional features

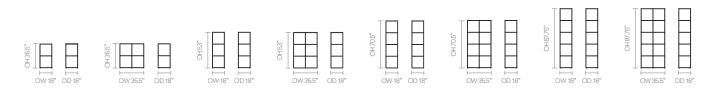
 Standard feature Not available 	CRT2H1B 2 High 1 Bay	CRT2H2B 2 High 2 Bay	CRT3H1B 3 High 1 Bay	CRT3H2B 3 High 2 Bay	CRT4H1B 4 High 1 Bay	CRT4H2B 4 High 2 Bay	CRT5H1B 5 High 1 Bay	CRT5H2B 5 High 2 Bay	
Weight (lbs approx)	17.86	29.32	24.91	41.89	31.98	52.47	39.02	62.83	
Tubular Steel frame finished in Black powder coat	•	٠	٠	٠	٠	٠	٠	•	
Plastic glides with levelling adjustment	•	٠	٠	٠	٠	٠	٠	•	
Optional features:									
Tubular Steel frame available in White, Sage, and Bronze powder coat*	+ \$0	+ \$0	+ \$0	+ \$0	+ \$0	+ \$0	+ \$0	+ \$0	
	CR6CB 6 connector bars		CRT8CB 8 connector bars			CRT10CB 10 connector bars		CRT12CB 12 connector bars	
Weight (Ibs approx)	5.	95	7.94		10.14		11.91		
Tubular Steel frame finished in Black powder coat	•		•		•		•		
Optional features:									
Tubular Steel frame available in White, Sage, and Bronze powder coat*	+ \$0		+ \$0		+ \$0		+ \$0		

* Click here to see Crate Divide Metal Finishes

* Click here to see Crate Divide TFL Finishes

Note: Optional powder coated finishes have an extended leadtime of 2 weeks

dimensions – OH - Overall Height OD - Overall Depth OW - Overall Width AH - Arm Height SH - Seat Height SW - Seat Width SD - Seat Depth



Floor Standing Inline Steel Frame

CRT2H1B

• 2 High 1 Bay Unit • 18" x 35.5" x 18" Frame

CRT2H2B

• 2 High 2 Bay Unit • 35.5" x 35.5" x 18" Frame

CRT3H1B

• 3 High 1 Bay Unit • 18" x 53" x 18" Frame

CRT3H2B

• 3 High 2 Bay Unit • 35.5" x 53" x 18" Frame

CRT4H1B

• 4 High 1 Bay Unit • 18" x 70.5" x 18" Fram

CRT4H2B

CRT5H2B

• 4 High 2 Bay Unit • 35.5" x 70.5" x 18" Frame

CRT5H1B • 5 High 1 Bay Unit • 18" x 87.75" x 18" Frame

• 5 High 2 Bay Unit • 35.5" x 87.75" x 18" Frame Linking Bars

Description

CRT6CB • 6x Connector bars • 0.6" x 0.6" x 16.8"

Connector bars to link 2-high bay

CRT8CB 8x Connector bars • 0.6" x 0.6" x 16.8"

Connector bars to link 3-high bay

CRT10CB 10x Connector bars • 0.6" x 0.6" x 16.8"

Connector bars to link 4-high bay u

CRT12CB • 12x Connector bars • 0.6" x 0.6" x 16.8"

Connector bars to link 5-high bay

Floor fixings & wall fixings are supplied as standard on all Crate Divide units and must be used to secure the unit.

to specify your storage...

1. Check the Standard Features & Finishes and select the Model you require

2. Select any Optional Extras or Alternative Finishes you require and add on any extra costs as shown per product

3. You now have the total cost and specification for Your Storage

	Price		
	1,032		
	1,380		
	1,130		
	1,524		
	1,298		
	1,813		
	1,526		
	2,114		
		Price	
unit		863	
unit		1,129	
unit		1,412	
unit		1,678	
		All prices listed in US \$	

Crate Divide

Design – Allermuir

A cube based modular storage system with a prime function to act as a room divider. Create spaces using the modular design of Crate.

Pre-built components can be connected together in-line or at right angles to create different zones within existing spaces.



standard & optional features

 Standard feature Not available 	CRT2H2B90 2 High 2 Bay 90°	CRT3H2B90 3 High 2 Bay 90°	CRT4H2B90 4 High 2 Bay 90°	CRT5H2B90 5 High 2 Bay 90°
Weight (Ibs approx)	29.32	41.89	52.47	62.83
Tubular Steel frame finished in Black powder coat	•	•	•	•
Plastic glides with levelling adjustment	•	•	•	•
Optional features:				
Tubular Steel frame available in White, Sage, and Bronze powder coat*	+ \$0	+ \$0	+ \$0	+ \$0

Floor Standing Inline Steel Frame

CRT2H2B90

• 2 High 2 Bay Unit • 35.5" x 35.5" x 18" • Frame for Corners

CRT3H2B90

• 3 High 2 Bay Unit • 35.5" x 53" x 18" • Frame for Corners

CRT4H2B90

• 4 High 2 Bay Unit • 35.5" x 70.5" x 18" • Frame for Corners

CRT5H2B90

• 5 High 2 Bay Unit • 35.5" x 70.5" x 18" • Frame for Corners

Floor fixings & wall fixings are supplied as standard on all Crate Divide units and must be used to secure the unit.

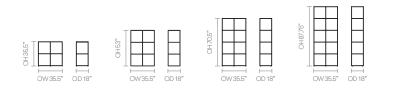
* Click here to see Crate Divide Metal Finishes

* Click here to see Crate Divide TFL Finishes

Note: Optional powder coated finishes have an extended leadtime of 2 weeks

Ships KD = Knock Down (Needs assembly)

dimensions – OH - Overall Height OD - Overall Depth OW - Overall Width AH - Arm Height SH - Seat Height SW - Seat Width SD - Seat Depth



to specify your storage...

1. Check the Standard Features & Finishes and select the Model you require

2. Select any Optional Extras or Alternative Finishes you require and add on any extra costs as shown per product

3. You now have the total cost and specification for Your Storage

When ordering please ensure that you send us all this information so we can correctly fulfill your requirements.

Price	
1,430	
1,573	
1,873	
2,201	

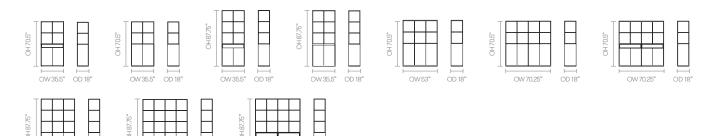
standard & optional features

9 Standard feature 1 Not available	CRT2H2BCS 2 High 2 Bay on Cubby Storage	CRT2H2BS 2 High 2 Bay on Storage	CRT3H2BCS 3 High 2 Bay on Cubby Storage	CRT3H2BS 3 High 2 Bay on Storage	CRT2H3BS 2 High 3 Bay on Storage	CRT2H4BS 2 High 4 Bay on Storage
Weight (Ibs approx)	141.3	125	137.6	137.6	194	244.3
Tubular Steel frame finished in Black powder coat	•	٠	٠	•	•	•
TFL Storage available in Urban Maple, Black, White, or Strata Oak	•	•	•	•	•	•
TFL Cubby available in complimentary Urban Maple, Black, White, or Strata Oak	•		•			
Plastic glides with levelling adjustment	•	٠	٠	•	•	•
Steel clamps in Black powder coat	D					
Optional features:						
Tubular Steel frame available in White, Sage, and Bronze powder coat*	+ \$0	+ \$0	+ \$0	+ \$0	+ \$0	+ \$0
	CRT2H4BCS 2 High 4 Bay on Cubby Storage	CRT3H3BS 3 High 3 Bay on Storage	CRT3H4BS 3 High 4 Bay on Storage	CRT3H4BCS 3 High 4 Bay on Cubby Storage	CRTLK 2 Linking brackets	
Weight (Ibs approx)	274	210.1	265.7	295.4	Oluli	
					0.44	
	•	٠	٠	•	0.44	
Tubular Steel frame finished in Black powder coat TFL Storage available in Urban Maple, Black, White, or Strata Oak	•	•	•			
in Black powder coat TFL Storage available in Urban Maple, Black, White, or Strata Oak TFL Cubby available in complimentary Urban Maple,	-	•	•	•		
in Black powder coat TFL Storage available in Urban Maple, Black, White, or Strata	-	•	• • • •	•		
in Black powder coat TFL Storage available in Urban Maple, Black, White, or Strata Oak TFL Cubby available in complimentary Urban Maple, Black, White, or Strata Oak Plastic glides with levelling adjustment Steel clamps in Black	•	• • • •	• • • •	• •		
in Black powder coat TFL Storage available in Urban Maple, Black, White, or Strata Oak TFL Cubby available in complimentary Urban Maple, Black, White, or Strata Oak Plastic glides with	•	٠	•	• • •		

* Click here to see Crate Divide TFL Finishes

Note: Optional powder coated finishes have an extended leadtime of 2 weeks

dimensions - OH-Overall Height OD-Overall Depth OW-Overall Width



DD 18"

Storage	Description	Price
CRT2H2BCS • 35.5" x 70.5" x 18"	2 High 2 Bay on Cubby Storage	3,037
CRT2H2BS • 35.5" x 70.5" x 18"	2 High 2 Bay on Storage	2,535
CRT3H2BCS • 35.5" x 87.75" x 18"	3 High 2 Bay on Cubby Storage	3,171
CRT3H2BS • 35.5" x 87.75" x 18"	3 High 2 Bay on Storage	2,670
CRT2H3BS • 53" x 70.5" x 18"	2 High 3 Bay on Storage	3,952
CRT2H4BS • 70.25" x 70.5" x 18"	2 High 4 Bay on Storage	4,625
CRT2H4BCS • 70.25" x 70.5" x 18"	2 High 4 Bay on Cubby Storage	5,626
CRT3H3BS •53" x 87.75" x 18"	3 High 3 Bay on Storage	5,551
CRT3H4BS • 70.25" x 87.75" x 18"	3 High 4 Bay on Storage	6,229
CRT3H4BCS • 70.25" x 87.75" x 18"	3 High 4 Bay on Cubby Storage	7,229
Storage	Description	Price
CRTLK • 0.75" x 3" x 0.7"	2 Linking brackets for aligning side-by-side storage mounted Crate units	82

Floor fixings & wall fixings are supplied as standard on all Crate Divide units and must be used to secure the unit.

to specify your storage...

1. Check the Standard Features & Finishes and select the Model you require

2. Select any Optional Extras or Alternative Finishes you require and add on any extra costs as shown per product

3. You now have the total cost and specification for Your Storage

When ordering please ensure that you send us all this information so we can correctly fulfill your requirements.

— ОD 18" → OD 18" OW 70.25" OW 70.25"

OW 53"

All prices listed in US \$

1000

Crate Divide

Design – Allermuir

A cube based modular storage system with a prime function to act as a room divider. Create spaces using the modular design of Crate.

Pre-built components can be connected together in-line or at right angles to create different zones within existing spaces.



Ships KD = Knock Down (Needs assembly)

Storage	Description	Price	
CRT2H2BMS • 35.5" x 57" x 18"	2 High 2 Bay on Mobile Storage	3,057	
CRT2H3BMS • 53" x 57" x 18"	2 High 3 Bay on Mobile Storage	4,609	
CRT2H4BMS • 70.25" x 57" x 18"	2 High 4 Bay on Mobile Storage	5,251	

standard & optional features

 Standard feature Not available 	CRT2H2BMS 2 High 2 Bay on Mobile Storage	CRT2H3BMS 2 High 3 Bay on Mobile Storage	CRT2H4BMS 2 High 4 Bay on Mobile Storage
Weight (lbs approx)	83.4	136.5	173.1
Tubular Steel frame finished in Black powder coat	•	•	•
TFL Storage available in Urban Maple, Black, White, or Strata Oak	•	•	•
Metal casters with wheel brake	•	•	•
Optional features:			
Tubular Steel frame available in White, Sage, and Bronze powder coat*	+ \$0	+ \$0	+ \$0

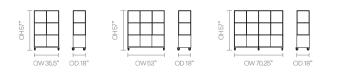
* Click here to see Crate Divide Metal Finishes

* Click here to see Crate Divide TFL Finishes

Note: Optional powder coated finishes have an extended leadtime of 2 weeks



dimensions – OH - Overall Height OD - Overall Depth OW - Overall Width AH - Arm Height SH - Seat Height SW - Seat Width SD - Seat Depth



to specify your storage...

1. Check the Standard Features & Finishes and select the Model you require

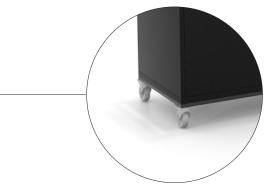
2. Select any Optional Extras or Alternative Finishes you require and add on any extra costs as shown per product

3. You now have the total cost and specification for Your Storage

When ordering please ensure that you send us all this information so we can correctly fulfill your requirements.

All prices listed in US \$

Note: These models are on mobile castors.



standard & optional features

 Standard feature Not available 	CRTPS Ply Shelf	CRTMS TFL Shelf	CRTPOB Ply Open Box	CRTMOB TFL Open Box	CRTPCB Ply Closed Box	CRTMCB TFL Closed Box	CRTPBPB Ply Box with Poly Carb Back	CRTPLB Ply Locker	CRTMLB TFL Locker	CRTSPT Steel Planter Tray	CRTMP Magnetic Panel	CRTPFP Pinnable Fabric Panel
Weight (Ibs approx)	3.1	3.3	21.6	22	24.7	24.9	22	35.3	37.5	13.7	20.5	22
0.5" Plywood shelf with clear finish	٠	٦										
0.5" TFL Shelf available in Urban Maple, Black, White or Strata Oak		•										
0.5" Plywood open box with clear finish			٠									
0.5" TFL open box available in Urban Maple, Black, White or Strata Oak	٦			٠	٦			٦				
0.5" Plywood closed box with clear finish		D	٩	ū	٠							
0.5" TFL closed box available in Urban Maple, Black, White or Strata Oak					D	•		L		٦	٦	
0.5" Plywood box and poly carbonate back with a clear finish							٠					
Ply locker with a clear finish and includes two keys								٠				
TFL locker available in Urban Maple, Black, White or Strata Oak and includes two keys									•			
Steel planter finished in Black powder coat										٠		
Two bay wide magnetic dry wipe board											•	
Two bay wide pinnable fabric panel available in Camira Blazer or Synergy												•
Optional features:												
Steel available in White, Sage, and Bronze powder coat*	-	-	-	-	-	-	-	-	-	+ \$0	-	-

* Click here to see Crate Divide Metal Finishes

* Click here to see Crate Divide TFL Finishes

Note: Optional powder coated finishes have an extended leadtime of 2 weeks

Floor Standing Inline Steel Frame

CRTPS • Ply shelf • 16.6" x 16.6" x 0.5"

CRTMS • TFL shelf • 16.6" x 16.6" x 0.5"

CRTPOB • Ply open box • Internal – 15.7" x 15.7" x 16.6"

CRTMOB • TFL open box • Internal - 15.7" x 15.7" x 16.6"

CRTPCB • Ply closed box • Internal – 15.7" x 15.7" x 16.1"

CRTMCB • TFL closed box • Internal - 15.7" x 15.7" x 16.1"

CRTPBPB Ply box with plastic back
Internal - 15.7" x 15.7" x 16"

CRTPLB • Ply Locker • Internal – 15.25" x 15.25" x 16.5"

CRTMLB • TFL Locker • Internal – 15.25" x 15.25" x 16.5"

CRTSPT • Steel planter tray • Internal – 16.5" x 16.5" x 5.2"

CRTMP • Magnetic dry wipe back panel • 35.5" x 35.5"

CRTPFP

Ships KD = Knock Down (Needs assembly)

• Pinnable fabric back panel • 35.5" x 35.5" • Camira Blazer or Synergy

to specify your storage...

1. Check the Standard Features & Finishes and select the Model you require

2. Select any Optional Extras or Alternative Finishes you require and add on any extra costs as shown per product

3. You now have the total cost and specification for Your Storage

Price		
182		
89		
919		
374		
1,051		
413		
947		
1,340		
620		
412		
342		
850		
	All prices listed in US \$	

Crate Divide – KD Design – Allermuir

A cube based modular storage system with a prime function to act as a room divider. Create spaces using the modular design of Crate.

Pre-built components can be connected together in-line or at right angles to create different zones within existing spaces.



standard & optional features

 Standard feature Not available 	CRT2HE 2 High End	CRT3HE 3 High End	CRT4HE 4 High End	CRT5HE 5 High End	CRT2HM 2 High Mid	CRT3HM 3 High Mid	CRT4HM 4 High Mid	CRT5HM 5 High Mid
Weight (lbs approx)	5.3	8.1	11	13.9	5.3	8.1	11	13.9
Tubular Steel frame finished in Black powder coat	•	•	•	•	•	•	•	•
Plastic glides with levelling adjustment	•	•	•	•	•	•	•	•
Optional features:								
Tubular Steel frame available in White, Sage, and Bronze powder coat*	+ \$0	+ \$0	+ \$0	+ \$0	+ \$0	+ \$0	+ \$0	+ \$0

dimensions – OH - Overall Height OD - Overall Depth OW - Overall Width AH - Arm Height SH - Seat Height SW - Seat Width SD - Seat Depth

* Click here to see Crate Divide Metal Finishes

* Click here to see Crate Divide TFL Finishes

Ships KD = Knock Down (Needs assembly)

Code Floor Standing Inline CRT2HE End ladder with tapp • 2 High End Ladder • 18" x 35.5" x 5/8" **CRT3HE** End ladder with tapp • 3 High End Ladder • 18" x 53" x 5/8" **CRT4HE** End ladder with tapp • 4 High End Ladder • 18" x 70.5" x 5/8" **CRT5HE** End ladder with tapp • 5 High End Ladder • 18" x 87.75" x 5/8" Code Floor Standing Inlin **CRT2HM** Mid ladder with tapped holes • 2 High Mid Ladder • 18" x 35.5" x 5/8" **CRT3HM** Mid ladder with tapped holes • 3 High End Ladder • 18" x 53" x 5/8" **CRT4HM** Mid ladder with tapped holes • 4 High End Ladder • 18" x 70.5" x 5/8" CRT5HM Mid ladder with tapped holes • 5 High End Ladder • 18" x 87.75" x 5/8" Floor fixings & wall fixings are supplied as standard on all

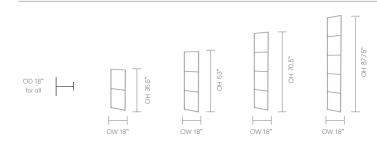
Crate Divide units and must be used to secure the unit.

to specify your storage...

1. Check the Standard Features & Finishes and select the Model you require

2. Select any Optional Extras or Alternative Finishes you require and add on any extra costs as shown per product

3. You now have the total cost and specification for Your Storage



ne Steel End Ladders	Price	
ped holes on one face	297	
ped holes on one face	347	
ped holes on one face	400	
ped holes on one face	468	
ne Steel Mid Ladders	Price	
s on both front and back faces	301	
s on both front and back faces	351	
s on both front and back faces	405	
s on both front and back faces	477	
	All prices listed in US \$	

Crate Divide – KD Design – Allermuir

A cube based modular storage system with a prime function to act as a room divider. Create spaces using the modular design of Crate.

Pre-built components can be connected together in-line or at right angles to create different zones within existing spaces.



standard & optional features

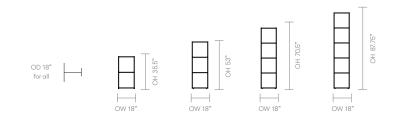
 Standard feature Not available 	CRT2H90-KD 2 High L-Corner		CRT4H90-KD 4 High L-Corner			CRT3H180-KD 3 High T-Corner	CRT4H180-KD 4 High T-Corner	CRT5H180-KD 5 High T-Corner
Weight (lbs approx)	17.8	24.9	31.9	38.9	17.8	24.9	31.9	38.9
Tubular Steel frame finished in Black powder coat	•	•	•	•	•	•	•	•
Plastic glides with levelling adjustment	•	•	•	٠	•	•	•	•
Optional features:								
Tubular Steel frame available in White, Sage, and Bronze powder coat*	+ \$0	+ \$0	+ \$0	+ \$0	+ \$0	+ \$0	+ \$0	+ \$0

* Click here to see Crate Divide Metal Finishes

* Click here to see Crate Divide TFL Finishes

Ships KD = Knock Down (Needs assembly)

dimensions – OH - Overall Height OD - Overall Depth OW - Overall Width AH - Arm Height SH - Seat Height SW - Seat Width SD - Seat Depth



Code	Floor Standing L-Corner Frames	Price	
CRT2H90-KD • 2 High L-Corner Frame • 18" x 35.5" x 18"	Welded corner frame with tapped holes on two sides	935	[
CRT3H90-KD • 3 High L-Corner Frame • 18" x 53" x 18"	Welded corner frame with tapped holes on two sides	1,080	
CRT4H90-KD • 4 High L-Corner Frame • 18" x 70.5" x 18"	Welded corner frame with tapped holes on two sides	1,241	
CRT5H90-KD • 5 High L-Corner Frame • 18" x 87.75" x 18"	Welded corner frame with tapped holes on two sides	1,443	
Code	Floor Standing T-Corner Frames	Price	
CRT2H180-KD • 2 High T-Corner Frame • 18" x 35.5" x 18"	Welded corner frame with tapped holes on three sides	949	ĺ
CRT3H180-KD • 3 High T-Corner Frame • 18" x 53" x 18"	Welded corner frame with tapped holes on three sides	1,114	
CRT4H180-KD • 4 High T-Corner Frame • 18" x 70.5" x 18"	Welded corner frame with tapped holes on three sides	1,281	
CRT5H180-KD • 5 High T-Corner Frame • 18" x 87.75" x 18"	Welded corner frame with tapped holes on three sides	1,489	
Floor fixings & wall fixings are sup	nliad as standard on all	All prices listed in US \$	

Crate Divide units and must be used to secure the unit.

to specify your storage...

1. Check the Standard Features & Finishes and select the Model you require

2. Select any Optional Extras or Alternative Finishes you require and add on any extra costs as shown per product

3. You now have the total cost and specification for Your Storage

Crate Divide – KD Design – Allermuir

A cube based modular storage system with a prime function to act as a room divider. Create spaces using the modular design of Crate.

Pre-built components can be connected together in-line or at right angles to create different zones within existing spaces.



Ships KD = Knock Down (Needs assembly)

standard & optional features

 Standard feature Not available 	CRT6CB-KD 6 Conn Bar Pack	CRT8CB-KD 8 Conn Bar Pack	CRT10CB-KD 10 Conn Bar Pack	CRT12CB-KD 12 Conn Bar Pack
Weight (lbs approx)	5.9	7.9	10.1	11.9
Tubular Steel frame finished in Black powder coat	•	•	•	•
Floor and wall fixing brackets	•	•	•	•
Fix packs	•	•	•	•
Tubular Steel frame available in White, Sage, and Bronze powder coat*	+ \$0	+ \$0	+ \$0	+ \$0

	CRT2DCB-KD 2 Double Conn Bar Pack	CRT4DCB-KD 4 Double Conn Bar Pack	CRT6DCB-KD 6 Double Conn Bar Pack
Weight (lbs approx)	3.1	6.2	9.3
Tubular Steel frame finished in Black powder coat	•	•	•
Floor and wall fixing brackets	•	•	•
Fix packs	•	•	•
Tubular Steel frame available in White, Sage, and Bronze powder coat*	+ \$0	+ \$0	+ \$0

* Click here to see Crate Divide Metal Finishes

* Click here to see Crate Divide TFL Finishes

Note: Optional powder coated finishes have an extended leadtime of 2 weeks

Code	Connector Bar Packs	Price	
CRT6CB-KD • 6x Connector Bars • 12x Connector Castings • 12x M5x10 CSK bolts • 12x M4x10 CAP bolts • 1 Wall Bracket, 4 Spacers • 2 Floor Hooks	Connector bars to link 2 high ladders and frames Skin pack of 6 horizontal rails, 12 castings, M4 & M5 bolts Single-fixing kit	294	
CRT8CB-KD 8x Connector Bars 16x Connector Castings 16x M5x10 CSK bolts 16x M4x10 CAP bolts 1 Wall Bracket, 4 Spacers 2 Floor Hooks	Connector bars to link 3 high ladders and frames Two skin packs of 4 horizontal rails, 8 castings, M4 & M5 bolts Single-fixing kit	392	
RT10CB-KD Ox Connector Bars Ox Connector Castings Ox M5x10 CSK bolts Ox M5x10 CAP bolts Wall Bracket, 4 Spacers Floor Hooks	Connector bars to link 4 high ladders and frames Skin pack of 4 horizontal rails, 8 castings, M4 & M5 bolts Skin pack of 6 horizontal rails, 12 castings, M4 & M5 bolts Single-fixing kit	490	
CRT12CB-KD • 12x Connector Bars • 24x Connector Castings • 24x MS 10 CSK bolts • 24x M5x10 CSK bolts • 24x M4x10 CAP bolts • 1 Wall Bracket, 4 Spacers • 2 Floor Hooks	Connector bars to link 5 high ladders and frames Two skin packs of 6 horizontal rails, 12 castings, M4 & M5 bolts Single-fixing kit	588	
Code	Double Connector Bar Packs	Price	
x Double Connector Bars x Connector Castings x M5x10 CSK bolts x M4x10 CAP bolts	Skin pack of 2 Double connector bars, 4 castings, M4 & M5 bolts	124	
CRT4DCB-KD 4x Double Connector Bars 8x Connector Castings 8x M5x10 CSK bolts 8x M4x10 CAP bolts	Skin pack of 4 Double connector bars Two skin packs of 8 castings, M4 & M5 bolts	248	
CRT6DCB-KD 6x Double Connector Bars 12x Connector Castings 12x M5x10 CSK bolts 12x M4x10 CAP bolts	Skin pack of 6 Double connector bars Skin pack of 4 Double connector bars Skin pack of 8 castings, M4 & M5 bolts Skin pack of 12 castings, M4 & M5 bolts	372	

CRT6DCB-KD
 6x Double Connector Bars
 12x Connector Castings
• 12x M5x10 CSK bolts
 12x M4x10 CAP holts

Floor fixings & wall fixings are supplied as standard on all Crate Divide units and must be used to secure the unit.

to specify your storage...

1. Check the Standard Features & Finishes and select the Model you require

2. Select any Optional Extras or Alternative Finishes you require and add on any extra costs as shown per product

3. You now have the total cost and specification for Your Storage

When ordering please ensure that you send us all this information so we can correctly fulfill your requirements.

Crate Divide – KD Design – Allermuir

A cube based modular storage system with a prime function to act as a room divider. Create spaces using the modular design of Crate.

Pre-built components can be connected together in-line or at right angles to create different zones within existing spaces.



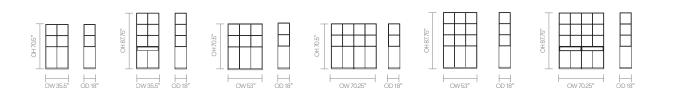
standard & optional features

Standard feature Not available

	e										
	CRT2H2BCS KDF	CRT2H2BS KDF	CRT3H2BCS KDF	CRT3H2BS KDF	CRT2H3BS KDF	CRT2H4BS KDF	CRT2H4BCS KDF	CRT3H3BS KDF	CRT3H4BS KDF	CRT3H4BCS KDF	CRTL
	2 High 2 Bay on Cubby Storage	2 High 2 Bay on Storage	3 High 2 Bay on Cubby Storage		2 High 3 Bay on Storage					3 High 4 Bay on Cubby Storage	2 Linkir Bracke
Weight (lbs approx)	141.3	125.0	137.6	137.6	194.0	244.3	274.0	210.1	205.7	295.4	0.44
TFL Storage avail. in Urban Maple, Black, White, or Strata Oak	•	•	•	•	•	•	•	•	•	•	
Tubular Steel frame finished in Black powder coat	•	•	•	•	•	•	•	•	•	٠	
TFL Cubby available in compliment. Urban Maple, Black, White, or Strata Oak	•	٦	•				•			•	
Plastic glides with levelling adjustment											•
Optional eatures:											
Tubular Steel frame avail. in White, Sage, and Bronze powder coat*	+ \$0	+ \$0	+ \$0	+ \$0	+ \$0	+ \$0	+ \$0	+ \$0	+ \$0	+ \$0	+ \$0
	to see Crate Di							Ship	s KD = Knock D	own (Needs ass	embly)

* Click here to see Crate Divide TFL Finishes





Code	Storage Mounted Frames	Price
CRT2H2BCSKDF • 35.5" x 70.5" x 18"	2 High 2 Bay KD Crate Frame on Cubby Storage	2,898
CRT2H2BSKDF • 35.5" x 70.5" x 18"	2 High 2 Bay KD Crate Frame on Storage	2,419
CRT3H2BCSKDF • 35.5" x 87.75" x 18"	3 High 2 Bay KD Crate Frame on Cubby Storage	3,027
CRT3H2BSKDF • 35.5" x 87.75" x 18"	3 High 2 Bay KD Crate Frame on Storage	2,548
CRT2H3BSKDF • 53" x 70.5" x 18"	2 High 3 Bay KD Crate Frame on Storage	3,771
CRT2H4BSKDF • 70.25" x 70.5" x 18"	2 High 4 Bay KD Crate Frame on Storage	4,415
CRT2H4BCSKDF • 70.25" x 70.5" x 18"	2 High 4 Bay KD Crate Frame on Cubby Storage	5,369
CRT3H3BSKDF • 53" x 87.75" x 18"	3 High 3 Bay KD Crate Frame on Storage	5,298
CRT3H4BSKDF • 70.25" x 87.75" x 18"	3 High 4 Bay KD Crate Frame on Storage	5,946
CRT3H4BCSKDF • 70.25" x 87.75" x 18"	3 High 4 Bay KD Crate Frame on Cubby Storage	6,900
Code	Storage Accessories	Price
CRTLK • 2 Linking brackets for aligning side- by-side storage mounted Crate units 0.75" x 3" x 0.7"		82
loor fixings & wall fixings are supplied	as standard on all	All prices listed in US \$

Floor fixings & wall fixings are supplied as standard on all Crate Divide units and must be used to secure the unit.

to specify your storage...

1. Check the Standard Features & Finishes and select the Model you require

2. Select any Optional Extras or Alternative Finishes you require and add on any extra costs as shown per product

3. You now have the total cost and specification for Your Storage

When ordering please ensure that you send us all this information so we can correctly fulfill your requirements.









 _	





	-	

Crate Divide – KD Design – Allermuir

A cube based modular storage system with a prime function to act as a room divider. Create spaces using the modular design of Crate.

Pre-built components can be connected together in-line or at right angles to create different zones within existing spaces.



Code	Storage Mounted Frames	Price	F
CRT3H4BMMWS • 70.25" x 87.75" x 18"	3 High 4 Bay TFL Media Wall on Storage	6,642	
CRT3H4BPMWS • 70.25" x 87.75" x 18"	3 High 4 Bay Ply Media Wall on Storage	8,598	
Floor fixings & wall fixings are sup		All prices listed in US \$	

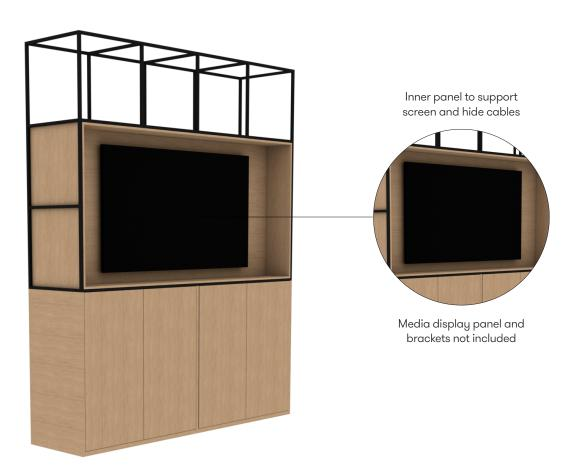
Crate Divide units and must be used to secure the unit.

standard & optional features

 Standard feature Not available 	CRT3H4BMMWS 3 High 4 Bay TFL Media Wall on Storage	CRT3H4BPMWS 3 High 4 Bay Ply Media Wall on Storage
Weight (lbs approx)	-	-
Tubular Steel frame finished in Black powder coat	•	•
TFL Storage available in Urban Maple, Black, White, or Strata Oak	•	•
TFL Media Wall Box available in Urban Maple, Black, White, or Strata Oak	•	D
Ply Media Wall Box available in Black, White, or Strata Oak	٦	•
Plastic glides with levelling adjustment	•	•
Pinnable fabric back panel available in Camira Blazer or Synergy	•	•
Optional features:		
Tubular Steel frame available in White, Sage, and Bronze powder coat*	+ \$0	+ \$0

* Click here to see Crate Divide Metal Finishes * Click here to see Crate Divide TFL Finishes

Ships KD = Knock Down (Needs assembly)



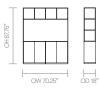
dimensions – OH - Overall Height OD - Overall Depth OW - Overall Width AH - Arm Height SH - Seat Height SW - Seat Width SD - Seat Depth

to specify your storage...

1. Check the Standard Features & Finishes and select the Model you require

2. Select any Optional Extras or Alternative Finishes you require and add on any extra costs as shown per product

3. You now have the total cost and specification for Your Storage



Crate Divide – KD Design – Allermuir

A cube based modular storage system with a prime function to act as a room divider. Create spaces using the modular design of Crate.

Pre-built components can be connected together in-line or at right angles to create different zones within existing spaces.



● Standard feature ❑ Not available	CRT2H2BMSKDF 2 High 2 Bay on Mobile Storage	CRT2H3BMSKDF 2 High 3 Bay on Mobile Storage	CRT2H4BMSKDF 2 High 4 Bay on Mobile Storage
Weight (lbs approx)	83.4	136.5	173.1
Tubular Steel frame finished in Black powder coat	•	•	•
TFL Storage available in Urban Maple, Black, White, or Strata Oak	•	•	•
Metal casters with wheel brake	•	•	•
Optional features:			
Tubular Steel frame available in White, Sage, and Bronze powder coat*	+ \$0	+ \$0	+ \$0

* Click here to see Crate Divide Metal Finishes

* Click here to see Crate Divide TFL Finishes

Ships KD = Knock Down (Needs assembly)

Code	Crate Mobile	Price	
CRT2H2BMSKDF • 35.5" x 57" x 18"	2 High 2 Bay KD Crate Frame on Mobile Storage	2,918	
CRT2H3BMSKDF • 3 High End Ladder • 53" x 57" x 18"	2 High 3 Bay KD Crate Frame on Mobile Storage	4,399	
CRT2H4BMSKDF • 4 High End Ladder • 70.25" x 57" x 18"	2 High 4 Bay KD Crate Frame on Mobile Storage	5,012	

Floor fixings & wall fixings are supplied as standard on all Crate Divide units and must be used to secure the unit.



dimensions – OH - Overall Height OD - Overall Depth OW - Overall Width AH - Arm Height SH - Seat Height SW - Seat Width SD - Seat Depth

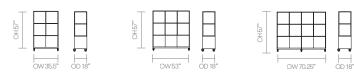
to specify your storage...

1. Check the Standard Features & Finishes and select the Model you require


Select any Optional Extras or Alternative Finishes you require and add on any extra costs as shown per product

3. You now have the total cost and specification for Your Storage

When ordering please ensure that you send us all this information so we can correctly fulfill your requirements.



Note: These models are on mobile casters



Crate Divide – KD Design – Allermuir

A cube based modular storage system with a prime function to act as a room divider. Create spaces using the modular design of Crate.

Pre-built components can be connected together in-line or at right angles to create different zones within existing spaces.



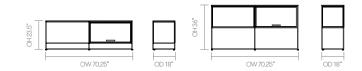
standard & optional features

 Standard feature Not available 	CRTLCDMSFD Low Credenza with TFL Shelf/flipper door unit	CRTLCDPSFD Low Credenza with Ply Shelf/flipper door unit	CRTLCDMCBFD Low Credenza with TFL Closed Box/ flipper door unit	CRTLCDPCBFD Low Credenza with Ply Closed Box/ flipper door unit	CRTLCDM2FD Low Credenza with 2 TFL flipper door units	CRTLCDP2FD Low Credenza with 2 Ply flipper door units
Weight (Ibs approx)	-	-	-	-	-	-
Tubular Steel frame finished in Black powder coat	•	•	•	•	•	•
TFL Storage available in Urban Maple, Black, White, or Strata Oak	٠	ū	٠	ū	٠	
Ply Storage available in clear lacquer finish		٠		٠		•
1/2" Solid surface top available in Cloud	٠	٠	٠	٠	٠	•
Optional features:						
Tubular Steel frame available in White, Sage, and Bronze powder coat*	+ \$0	+ \$0	+ \$0	+ \$0	+ \$0	+ \$0

CRTHCDMSFD CRTHCDPSFD CRTHCDMCBFD CRTHCDPCBFD CRTHCDM2FD CRTHCDP2FD High Credenza with TFL Shelf/flipper Ply Shelf/flipper TFL Closed Box/ Ply Closed Box/ 2 TFL flipper door 2 Ply flipper door Ply Shelf/flipper door unit 2 TFL flipper door 2 Ply flipper door door unit flipper door unit flipper door unit units units Weight (lbs approx) Tubular Steel frame finished in Black powder coat TFL Storage available in Urban Maple, Black, White, or Strata Oak Ply Storage available in clear lacquer finish 1/2" Solid surface top available in Cloud Optional features: Tubular Steel frame available in White, Sage, and Bronze powder coat* + \$0 + \$0 + \$0 + \$0 + \$0 + \$0 * Click here to see Crate Divide Metal Finishes Ships KD = Knock Down (Needs assembly)

* Click here to see Crate Divide TFL Finishes

dimensions – OH-Overall Height OD-Overall Depth OW-Overall Width AH-Arm Height SH-Seat Height SW-Seat Width SD-Seat Depth



Code	Crate Credenza	Price	
CRTLCDMSFD • 70.25" x 23.5" x 18"	Low Credenza with TFL Shelf and Flipper Door storage unit	5,304	
CRTLCDPSFD • 70.25" x 23.5" x 18"	Low Credenza with Ply Shelf and Flipper Door storage unit	6,912	
CRTLCDMCBFD • 70.25" x 23.5" x 18"	Low Credenza with TFL Closed Box and Flipper Door storage unit	5,594	
CRTLCDPCBFD • 70.25" x 23.5" x 18"	Low Credenza with Ply Closed Box and Flipper Door storage unit	7,897	
CRTLCDM2FD • 70.25" x 23.5" x 18"	Low Credenza with 2 TFL Flipper Door storage units	6,157	
CRTLCDP2FD • 70.25" x 23.5" x 18"	Low Credenza with 2 Ply Flipper Door storage units	8,764	
CRTHCDMSFD • 70.25" x 36" x 18"	High Credenza with TFL Shelf and Flipper Door storage unit	5,651	
CRTHCDPSFD • 70.25" x 36" x 18"	High Credenza with Ply Shelf and Flipper Door storage unit	7,564	
CRTHCDMCBFD • 70.25" x 36" x 18"	High Credenza with TFL Closed Box and Flipper Door storage unit	5,941	
CRTHCDPCBFD • 70.25" x 36" x 18"	High Credenza with Ply Closed Box and Flipper Door storage unit	8,245	
• 70.25" x 36" x 18"	High Credenza with 2 TFL Flipper Door storage units	6,505	
• 70.25" x 36" x 18"	High Credenza with 2 Ply Flipper Door storage units	9,111	
loor fixings & wall fixings are su Crate Divide units and must be	upplied as standard on all	All prices listed in US \$	

to specify your storage...

1. Check the Standard Features & Finishes and select the Model you require

2. Select any Optional Extras or Alternative Finishes you require and add on any extra costs as shown per product

3. You now have the total cost and specification for Your Storage

Crate Divide – KD Design – Allermuir

A cube based modular storage system with a prime function to act as a room divider. Create spaces using the modular design of Crate.

Pre-built components can be connected together in-line or at right angles to create different zones within existing spaces.



standard & optional features

Standard feature Not available	CRTPS Ply Shelf	CRTMS TFL Shelf	CRTPOB Ply Open Box	CRTMOB TFL Open Box	CRTPCB Ply Closed Box	CRTMCB TFL Closed Box	CRTPBPB Ply Box with Poly Carb Back	CRTPLB Ply Locker	CRTMLB TFL Locker	CRTSPT Steel Planter Tray	Plastic Planter Tray	CRTMP Magnetic Panel	Pinnable Fabric Pane
Weight (lbs approx)	3.1	3.3	21.6	22	24.7	24.9	22	35.3	37.5	13.7	1.8	20.5	22
0.5" Plywood shelf with clear finish	•												
0.5" TFL Shelf available in Urban Maple, Black, White or Strata Oak		•									٦		
0.5" Plywood open box with clear finish			٠										
0.5" TFL open box available in Urban Maple, Black, White or Strata Oak				٠									
0.5" Plywood closed box with clear finish				ū	•				ū				
0.5" TFL closed box available in Urban Maple, Black, White or Strata Oak						•							
0.5" Plywood box and poly carbonate back with a clear finish							•						
0.5" Ply locker with a clear finish and includes two keys	٦	٦						٠	٦				۵
0.5" TFL locker avail. in Urban Maple, Black, White or Strata Oak and includes two keys									•				
Steel planter finished in Black powder coat		ū								٠			
Textured black ABS Planter Tray hangs into unit below	٦										•		
Two bay wide magnetic dry wipe board				ū	ū					ū		•	
Two bay wide pinnable fabric panel available in Camira Blazer or Synergy													•

Floor Standing Inline Steel Frame

CRTPS • Ply shelf • 16.6" x 16.6" x 0.5"

CRTMS • TFL shelf • 16.6" x 16.6" x 0.5"

CRTPOB • Ply open box • Internal – 15.7" x 15.7" x 16.6"

CRTMOB • TFL open box • Internal - 15.7" x 15.7" x 16.6"

CRTPCB • Ply closed box • Internal - 15.7" x 15.7" x 16.1"

CRTMCB • TFL closed box • Internal - 15.7" x 15.7" x 16.1"

CRTPBPB Ply box with plastic back
Internal - 15.7" x 15.7" x 16"

CRTPLB • Ply Locker • Internal - 15.25" x 15.25" x 16.5"

CRTMLB • TFL Locker • Internal – 15.25" x 15.25" x 16.5"

CRTSPT • Steel planter tray • Internal – 16.5" x 16.5" x 5.2"

CRTPPT

• Plastic planter tray • Internal – 15.25" x 15.25" x 5"

CRTMP • Magnetic dry wipe back panel • 35.5" x 35.5"

CRTPFP

• Pinnable fabric back panel • 35.5" x 35.5" • Camira Blazer or Synergy

to specify your storage...

1. Check the Standard Features & Finishes and select the Model you require

2. Select any Optional Extras or Alternative Finishes you require and add on any extra costs as shown per product

3. You now have the total cost and specification for Your Storage

When ordering please ensure that you send us all this information so we can correctly fulfill your requirements.

* Click here to see Crate Divide Metal Finishes

* Click here to see Crate Divide TFL Finishes

Steel available in

White, Sage, and

Bronze powder coat*

+ \$0

Price		
182		
89		
919		
374		
1,051		
413		
947		
1,340		
620		
412		
209		۲
342		
850		
	All prices listed in US \$	

Crate Divide – KD Design – Allermuir

A cube based modular storage system with a prime function to act as a room divider. Create spaces using the modular design of Crate.

Pre-built components can be connected together in-line or at right angles to create different zones within existing spaces.



standard & optional features

 Standard feature Not available 	CRT2BPS 2 Bay Ply Shelf	2 Bay TFL Shelf	CRT2BPOB 2 Bay Ply Open Box	CRT2BMOB 2 Bay TFL Open Box	CRT2BPCB 2 Bay Ply Closed Box	CRT2BMCB 2 Bay TFL Closed Box	CRT2BPFDB 2 Bay Ply Flipper Door Box	CRT2BMFDB 2 Bay TFL Flipper Door Box
Weight (Ibs approx)	-	-	-	-	-	-	-	-
0.5" Plywood shelf with clear finish	•							
0.5" TFL Shelf available in Urban Maple, Black, White or Strata Oak		٠						
0.5" Plywood open box with clear finish			•					
0.5" TFL open box available in Urabn Maple, Black, White or Strata Oak				•				
0.5" Plywood closed box with clear finish					•			
0.5" TFL closed box available in Urban Maple, Black, White or Strata Oak						•		
0.5" Plywood box with a flipper door and a clear finish	٦	D					•	G
0.5" TFL box with flipper door available in Urban Maple, Black, White, or Strata Oak								•

dimensions – OH - Overall Height OD - Overall Depth OW - Overall Width AH - Arm Height SH - Seat Height SW - Seat Width SD - Seat Depth

Floor Standing Inline Steel Frame

CRT2BPS • 2 Bay Ply shelf • 34" x 16.5" x 0.5"

CRT2BMS

• 2 Bay TFL shelf • 34" x 16.5" x 0.5"

CRT2BPOB • 2 Bay Ply open box • Internal – 33" x 15.5" x 16.5"

CRT2BMOB

• 2 Bay TFL open box • Internal – 33" x 15.5" x 16.5"

CRT2BPCB

• 2 Bay Ply closed box • Internal - 33" x 15.5" x 16.5"

CRT2BMCB

• 2 Bay TFL closed box • Internal - 33" x 15.5" x 16.5"

CRT2BPFDB

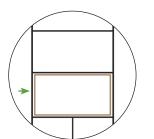
• 2 Bay Ply box with flipper door • Internal – 33" x 15.5" x 15.5"

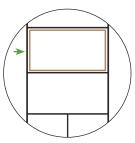
CRT2BMFDB

• 2 Bay TFL box with flipper door • Internal – 33" x 15.5" x 15.5"

Note 1: Can only be used with two 'double connector bars' from CRT2DCB-KD, CRT4DCB-KD, CRT6DCB-KD

Note 2: Please specify, Single Bays to Double Bay or Double Bay to Double Bay when ordering,





Single Bay to Double Bay

Double Bay to Double Bay

to specify your storage...

1. Check the Standard Features & Finishes and select the Model you require

2. Select any Optional Extras or Alternative Finishes you require and add on any extra costs as shown per product

3. You now have the total cost and specification for Your Storage

When ordering please ensure that you send us all this information so we can correctly fulfill your requirements.

Price

288 See Note 1

125 See Note 1

1,396 See Notes 1 & 2

487 See Notes 1 & 2

1,631 See Notes 1 & 2

560 See Notes 1 & 2

2,560 See Notes 1 & 2

1,163 See Notes 1 & 2

Crate Divide – KD Design – Allermuir

A cube based modular storage system with a prime function to act as a room divider. Create spaces using the modular design of Crate.

Pre-built components can be connected together in-line or at right angles to create different zones within existing spaces.



Code	Crate Mobile Caddy	Price	
CRTCDY • 21.5" x 14.5" x 22"	Mobile Caddy Storage Unit	2,262	

standard & optional features

Standard feature Not available	СКУСДУ
	Crate Coaddy
Weight (lbs approx)	-
Tubular Steel frame finished in Black powder coat	•
Cork lining on top tray and shelf	•
Oak-fronted shelf on steel runners	•
Plastic casters	•
Optional features:	
Tubular Steel frame available in White, Sage, and Bronze powder coat*	+ \$0
* Click here to see Crate Divide Metal Finishes * Click here to see Cork finish	Ships KD = Knock Down (Needs assembly)

dimensions – OH - Overall Height OD - Overall Depth OW - Overall Width AH - Arm Height SH - Seat Height SW - Seat Width SD - Seat Depth

to specify your storage...

1. Check the Standard Features & Finishes and select the Model you require

2. Select any Optional Extras or Alternative Finishes you require and add on any extra costs as shown per product

3. You now have the total cost and specification for Your Storage



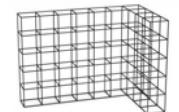
* Click here to see Oak finish

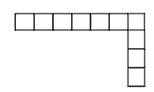
Crate Divide – KD Design – Allermuir

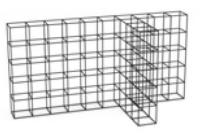
A cube based modular storage system with a prime function to act as a room divider. Create spaces using the modular design of Crate.

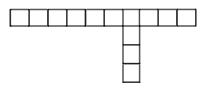
Pre-built components can be connected together in-line or at right angles to create different zones within existing spaces.

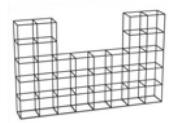















Typical 1

Product Code	Unit	Quantity	Subtotal
CRT5H90-KD	1,443	1	1,443
CRT5HE	468	2	936
CRT5HM	477	7	3,339
CRT12CB-KD	585	9	5,265
		Total	10,983

Typical 2

Product Code	Unit	Quantity	Subtotal
CRT5H180-KD	1,489	1	1,489
CRT5HE	468	3	1,404
CRT5HM	477	9	4,293
CRT12CB-KD	585	12	7,020
		Total	14,206

Typical 3

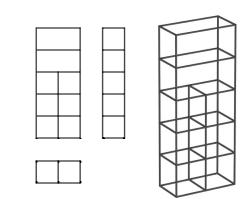
Product Code	Unit	Quantity	Subtotal
CRT5HE	468	2	936
CRT5HM	477	4	1,908
СКТЗНМ	351	3	1,053
CRT12CB-KD	585	4	2,340
CRT8CB-KD	429	4	1,716
		Total	7,953

Crate Divide – KD Design – Allermuir

A cube based modular storage system with a prime function to act as a room divider. Create spaces using the modular design of Crate.

Pre-built components can be connected together in-line or at right angles to create different zones within existing spaces.





Double Bay Build Rules

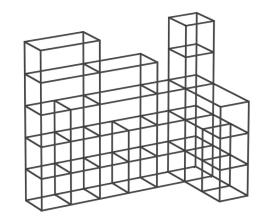


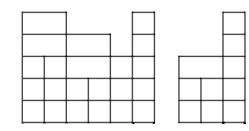
^	4	

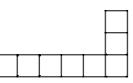


		ſ

_		








Double Bay Typical 1

	11.5		0.1.1.1
Product Code	Unit	Quantity	Subtotal
CRT5HE	468	2	936
CRT3HM	351	1	351
CRT8CB-KD	429	2	858
CRT4DCB-KD	259	1	259
		Total	2,404

Double Bay Typical 2

Product Code	Unit	Quantity	Subtotal
CRT5HE	468	1	468
CRT3HE	347	1	347
CRT3HM	351	1	351
CRT5HM	477	1	477
CRT2HM	301	2	602
CRT4HM	405	1	405
CRT12CB-KID	585	4	2,340
CRT4DCB-KD	259	2	518
CRT2DCB-KD	149	1	149
CRT5H90-KD	1,443	1	1,443
		Total	7,100

Crate Divide



Clear Plywood