Allermuir

Pause

Pause

Design – Allermuir

Pause is a contemporary modular seating system which works as individual pieces or in modular layouts to create waiting, working or relaxing environments. The range's versatility lends itself to a host of applications across corporate or hospitality environments.



standard & optional features

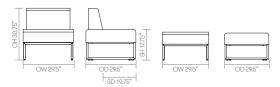
•						
● Standard feature □ Not available	PSM100 Single Seat	PSM101LH Single Seat, 3/4 Back (Left Hand)	PSM101RH Single Seat, 3/4 Back (Right Hand)	PSM102 Single Seat, Full Back	PSM103LH Single Seat, Corner Back (Left Hand)	PSM103RH Single Seat, Corner Back (Right Hand)
Weight	42lbs	48lbs	48lbs	50lbs	53lbs	53lbs
Traditional carcass seat construction	•	•	•	•	•	•
Molded foam back construction		•	•	•	•	•
Tubular steel frame finished in Silver M04 powder coat	•	•	•	•	•	•
Plastic glides with leveling adjustment	•	•	•	•	•	•
Optional features:						
Tubular steel frame available in Polished Chrome	+ \$150	+ \$150	+ \$150	+ \$150	+ \$150	+ \$150
Seat to seat linking	+ \$80	+ \$80	+ \$80	+ \$80	+ \$80	+ \$80
Two-tone upholstery (use the price of the highest grade of the fabrics selected)	+ \$100	+ \$100	+ \$100	+ \$100	+ \$100	+ \$100
Felt glides	+ \$25	+ \$25	+ \$25	+ \$25	+ \$25	+ \$25

^{*} Click here to see available Seating Metal Finishes

Ships Semi-KD = Knock Down (Needs some assembly)

Available in a limited range of coated fabrics, please contact the Internal Sales Support Department for more details.

dimensions - OH - Overall Height OD - Overall Depth OW - Overall Width AH - Arm Height SH - Seat Height SW - Seat Width SD - Seat Depth



Fabric Grade	C.O.M.	2	C.O.L.	4	5	6	7	8	9	10	11	А	В	
PSM100 • Single seat	1,379 2 yds	1,415	1,454	1,505	1,555	1,605	1,655	1,755	1,956	2,155	2,355	-	-	
PSM101LH • Single seat 3/4 back (left hand)	1,724 3.5 yds	1,783	1,850	1,933	2,017	2,100	2,182	2,349	2,682	3,015	3,348	-	-	
PSM101RH • Single seat 3/4 back (right hand)	1,724 3.5 yds	1,783	1,850	1,933	2,017	2,100	2,182	2,349	2,682	3,015	3,348	-	-	
PSM102 • Single seat full back	1,725 3.5 yds	1,787	1,855	1,937	2,020	2,103	2,186	2,355	2,687	3,020	3,353	-	-	
PSM103LH • Single seat corner back (left hand)	1,868 3.75 yds	1,940	2,020	2,121	2,217	2,320	2,419	2,620	3,019	3,420	3,819	-	-	
PSM103RH • Single seat corner back (right hand)	1,868 3.75 yds	1,940	2,020	2,121	2,217	2,320	2,419	2,620	3,019	3,420	3,819	-	-	

A, B = Leather

COM = Customers own Material (yds)

COL = Customers own Leather (sq ft.)

All prices listed in US\$

V1 | 2024

Pause

Design – Allermuir

Pause is a contemporary modular seating system which works as individual pieces or in modular layouts to create waiting, working or relaxing environments. The range's versatility lends itself to a host of applications across corporate or hospitality environments.



standard & optional features

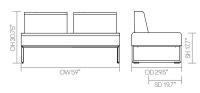
Standard feature Not available	PSM200	PSM201LH/ RH	PSM202	PSM203LH/ RH	PSM204	PSM205	PSM206RH/ PSM207LH
	Two Seater	Two Seater, Full Back (Left Handed)	Two Seater, 2 Full Backs	Two Seater, Corner Back (Left Handed)	Two Seater, Two Corner Backs	Two Seater, "Love Seat"	Two Seater, Full & Corner Back
Weight	62lbs	70lbs	80lbs	74lbs	80lbs	80lbs	78lbs
Traditional carcass seat construction	•	•	•	•	•	•	•
Molded foam back construction		•	•	•	•	•	•
Tubular steel frame finished in Silver M04 powder coat	•	•	•	•	•	•	•
Plastic glides with leveling adjustment	•	•	•	•	•	•	•
Optional features:							
Tubular steel frame available in Polished Chrome	+ \$225	+ \$225	+ \$225	+ \$225	+ \$225	+ \$225	+ \$225
Seat to seat linking	+ \$80	+ \$80	+ \$80	+ \$80	+ \$80	+ \$80	+ \$80
Two-tone upholstery (use the price of the highest grade of the fabrics selected)	+ \$100	+ \$100	+ \$100	+ \$100	+ \$100	+ \$100	+ \$100
Felt glides	+ \$25	+ \$25	+ \$25	+ \$25	+ \$25	+ \$25	+ \$25

^{*} Click here to see available Seating Metal Finishes

Ships Semi-KD = Knock Down (Needs some assembly)

Available in a limited range of coated fabrics, please contact the Internal Sales Support Department for more details.

dimensions - OH - Overall Height OD - Overall Depth OW - Overall Width AH - Arm Height SH - Seat Height SW - Seat Width SD - Seat Depth



Fabric Grade	C.O.M.	2	C.O.L.	4	5	6	7	8	9	10	11	А	В	
PSM200 •Two seater	2,067	2,115	2,172	2,242	2,313	2,382	2,451	2,593	2,872	3,151	3,431	-	-	V
PSM201LH • Two seater Full back (left handed) PSM201RH • Two seater Full back (right handed)	2,423 4.5 yds	2,493	2,574	2,672	2,773	2,873	2,973	3,173	3,573	3,973	4,372	-	-	
PSM202 • Two seater 2 Full backs	2,803 5.75 yds	2,896	3,004	3,137	3,271	3,405	3,536	3,804	4,336	4,870	5,404	-	-	<i>y</i>
PSM203RH • 2 seater corner back (right handed) PSM203LH • 2 seater corner back (left handed)	2,566 4.75 yds	2,685	2,778	2,894	3,012	3,128	3,245	3,478	3,946	4,411	4,878	-	-	\
PSM204 • Two seater 2 corner backs	3,127 6.5 yds	3,245	3,378	3,544	3,710	3,878	4,044	4,378	5,043	5,710	6,460	-	-	
PSM205 • Two seater 'Love Seat'	3,127 6.5 yds	3,245	3,378	3,544	3,710	3,878	4,044	4,378	5,043	5,710	6,460	-	-	
PSM206RH • Two seater full and corner back PSM207LH • Two seater full and corner back	2,964 6.5 yds	3,069	3,188	3,339	3,489	3,638	3,790	4,087	4,690	5,288	5,888	-	-	
A, B = Leather												All prices list	ed in US\$	

COM = Customers own Material (yds)

COL = Customers own Leather (sq ft.)

V1 | 2024

Pause

Design – Allermuir

Pause is a contemporary modular seating system which works as individual pieces or in modular layouts to create waiting, working or relaxing environments. The range's versatility lends itself to a host of applications across corporate or hospitality environments.



standard & optional features

Standard feature Not available	PSB154L	PSB214L	PSB154H	PSB214H
	Low Bench 59"w	Low Bench 82 5"w	High Bench	High Bench 82 5"w

Weight	48lbs	59lbs	60lbs	65lbs
Traditional carcass seat construction	•	•	•	•
Tubular steel frame finished in Silver M04 powder coat	•	•	•	•
Plastic glides with leveling adjustment	•	•	•	•

Optional features:

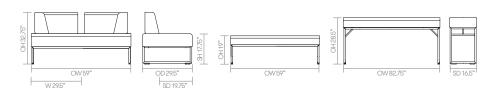
Tubular steel frame available in Polished Chrome	+ \$225	+ \$225	+ \$225	+ \$225
Two-tone upholstery (use the price of the highest grade of the fabrics selected)	+ \$100	+ \$100	+ \$100	+ \$100
Felt glides	+ \$25	+ \$25	+ \$25	+ \$25

^{*} Click here to see available Seating Metal Finishes

Ships Semi-KD = Knock Down (Needs some assembly)

Available in a limited range of coated fabrics, please contact the Internal Sales Support Department for more details.

dimensions - OH - Overall Height OD - Overall Depth OW - Overall Width AH - Arm Height SH - Seat Height SW - Seat Width SD - Seat Depth



Fabric Grade	C.O.M.	2	C.O.L.	4	5	6	7	8	9	10	11	А	В	
PSB154L • Low bench 59"w	2,234 2.25 yds	2,272	2,312	2,367	2,419	2,473	2,526	2,631	2,846	3,060	3,274	-	-	
PSB214L •Low bench 82.5"w	2,576 3.25 yds	2,627	2,685	2,760	2,833	2,907	2,978	3,127	3,420	3,712	4,005	-	-	
PSB154H • High bench 59"w	2,452 2.25 yds	2,409	2,529	2,586	2,638	2,691	2,745	2,850	3,063	3,279	3,492	-	-	
PSB214H • High bench 82.5"w	2,795 3.25 yds	2,845	2,904	2,978	3,052	3,125	3,197	3,346	3,637	3,930	4,224	-	-	

COM = Customers own Material (yds)

COL = Customers own Leather (sq ft.)

A, B = Leather

V1 | 2024

All prices listed in US \$

Pause

Design – Allermuir

Pause is a contemporary modular seating system which works as individual pieces or in modular layouts to create waiting, working or relaxing environments. The range's versatility lends itself to a host of applications across corporate or hospitality environments.



standard & optional features

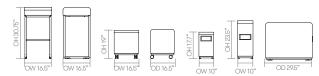
● Standard feature □ Not available	PSS042L Mobile Low Stool	PSS042H Static High Stool	PSP075L Low - Power Module	PSP075H High - Power Module
Weight	17lbs	22lbs	19lbs	23lbs
Tubular steel frame finished in Silver M04 powder coat	•	•	•	•
Electrical unit includes 2 outlets and 2 USBs in Silver	٥		•	•
Plastic glides with leveling adjustment	٥	•	•	•
2.25" hard wheel casters	•			
Optional features: Tubular steel frame available in Polished Chrome	+ \$100	+ \$150	+ \$100	+ \$100
Soft wheel casters	+ \$45	-	-	- 0100
Glides	+ \$65	-	-	-
Electrical unit includes 2 outlets and 2 USBs available in Black	-	-	+ \$0	+ \$0
Counter height stool option, seat height 24.5" (add CH to product code)	-	+ \$0	-	-
Two-tone upholstery (use the price of the highest grade of the fabrics selected)	+ \$100	+ \$100	+ \$100	+ \$100

^{*} Click here to see available Seating Metal Finishes

Ships Semi-KD = Knock Down (Needs some assembly)

Available in a limited range of coated fabrics, please contact the Internal Sales Support Department for more details.

dimensions - OH - Overall Height OD - Overall Depth OW - Overall Width AH - Arm Height SH - Seat Height SW - Seat Width SD - Seat Depth



Fabric Grade	C.O.M.	2	C.O.L.	4	5	6	7	8	9	10	11	А	В	
PSS042L • Mobile low stool	1,181 2.75 yds	1,212	1,247 60.5 sq ft.	1,289	1,334	1,377	1,420	1,506	1,680	1,853	2,026	1,506	1,853	
PSS042H • Static high stool	1,214	1,232	1,250 35.2 sq ft.	1,273	1,296	1,320	1,344	1,390	1,483	1,574	1,670	1,390	1,574	
PSP075L •Low - power module	2,049 2.25 yds	2,090	2,136	2,194	2,251	2,310	2,368	2,486	2,720	2,953	3,187	-	-	
PSP075H • High - power module	2,064 2.75 yds	2,114	2,172	2,245	2,317	2,389	2,461	2,604	2,893	3,181	3,471	-	-	

A, B = Leather

COM = Customers own Material (yds)

COL = Customers own Leather (sq ft.)

All prices listed in US \$

V1 | 2024

Pause

Standard Metal Finishes





Polished Chrome

Silver M04 Powder Coat